REVIEW

https://doi.org/10.1007/s40820-022-00878-6



Cite as Nano-Micro Lett. (2022) 14:129

Received: 19 March 2022 Accepted: 13 May 2022 © The Author(s) 2022

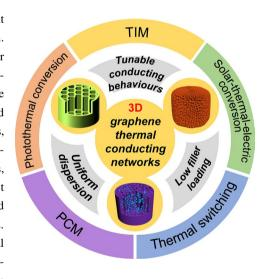
Efficient Preconstruction of Three-Dimensional Graphene Networks for Thermally Conductive Polymer Composites

Hao-Yu Zhao^{1,2}, Ming-Yuan Yu², Ji Liu^{3 ⊠}, Xiaofeng Li^{1 ⊠}, Peng Min², Zhong-Zhen Yu^{1 ⊠}

HIGHLIGHTS

- Fundamental principles for designing high-performance thermally conductive graphene-based polymer composites are reviewed in detail
- The reasoning behind using the preconstructed graphene 3D networks for fabricating thermally conductive composites and recent progress are discussed in-depth.
- Insight into the existing bottlenecks and opportunities in developing preconstructed 3D networks of graphene and their thermally
 conductive composites is also presented.

ABSTRACT Electronic devices generate heat during operation and require efficient thermal management to extend the lifetime and prevent performance degradation. Featured by its exceptional thermal conductivity, graphene is an ideal functional filler for fabricating thermally conductive polymer composites to provide efficient thermal management. Extensive studies have been focusing on constructing graphene networks in polymer composites to achieve high thermal conductivities. Compared with conventional composite fabrications by directly mixing graphene with polymers, preconstruction of three-dimensional graphene networks followed by backfilling polymers represents a promising way to produce composites with higher performances, enabling high manufacturing flexibility and controllability. In this review, we first summarize the factors that affect thermal conductivity of graphene composites and strategies for fabricating highly thermally conductive graphene/polymer composites. Subsequently, we give the reasoning behind using preconstructed three-dimensional graphene networks for fabricating thermally conductive polymer composites and highlight their potential applications. Finally, our insight into the existing bottlenecks and opportunities is provided for developing preconstructed porous architectures of graphene and their thermally conductive composites.



KEYWORDS Graphene networks; Thermal conductivity; Thermal interface materials; Phase change composites; Anisotropic aerogels

Published online: 14 June 2022





[☑] Ji Liu, ji.liu@tcd.ie; Xiaofeng Li, xfli@mail.buct.edu.cn; Zhong-Zhen Yu, yuzz@mail.buct.edu.cn

Beijing Key Laboratory of Advanced Functional Polymer Composites, Beijing University of Chemical Technology, Beijing 100029, People's Republic of China

College of Materials Science and Engineering, Beijing University of Chemical Technology, Beijing 100029, People's Republic of China

³ School of Chemistry, CRANN and AMBER, Trinity College Dublin, Dublin, Ireland

1 Introduction

129

With the fast development of powerful electronic devices, high-performance thermally conductive materials that can provide efficient thermal management are becoming increasingly important and attracting more and more attention. Among all the thermally conductive materials, polymer composites have significant advantages because of their lightweight, easy processability, low cost, and superb stability. Most polymers are typically insulative with extremely low thermal conductivity of $0.1-0.3 \text{ W m}^{-1} \text{ K}^{-1}$ [1]. Thus. incorporating thermally conductive fillers into polymers represents a cost-effective and efficient way to fabricate thermally conductive materials that can combine high thermal conduction of functional fillers and superior properties of polymers. Since its discovery in 2004 [2], graphene has revolutionized the field of thermally conductive materials because of its extraordinary in-plane thermal conductivity [3] and superb mechanical properties [4, 5]. The unique ultrathin two-dimensional (2D) structure of graphene with ultrahigh aspect ratios makes it an ideal functional filler for polymer composites to achieve desirable thermal conductivities. To date, graphene/polymer composites have found widespread use in electronics [6, 7], communication equipment [8, 9], and energy harvesting, conversion and storage [10-13].

Typically, the thermal conduction and other properties (e.g., mechanical performances) of graphene/polymer composites are largely determined by the dispersion and distribution of graphene sheets in the polymer matrix. To achieve efficient thermal transport in polymer composites, highly interconnected graphene networks should be formed. Conventional methods to fabricate thermally conductive graphene/polymer composites rely mainly on directly mixing the graphene with polymers by in situ polymerization [14, 15], solution processing [16–18], and melt compounding [19]. Although these methods provide simple and scalable routes for the fabrication of composites, there exist two significant issues. One is the aggregation of graphene sheets during the mixing process. As a result, thermally conductive networks in polymer matrices can only be formed at relatively high graphene loadings, which would result in limited thermal conductivities, high cost, and degraded mechanical properties of polymer composites. The other one is that the graphene distribution and the configuration of as-formed conducting networks cannot be effectively tuned during simple blending processes and the graphene sheets typically show random dispersion and distribution in the resulting composites, which result in monotonous function and severely limit wide applications of the composites.

Recently, the preconstruction of three-dimensional (3D) continuous networks of graphene sheets followed by backfilling polymers has been proved to be a very effective method to fabricate composites with improved performances. The preformed conducting networks can be well maintained during subsequent compounding with polymers, avoiding aggregation of graphene sheets in polymer matrices and hence enabling high thermal conductivities at relatively low graphene loadings while preventing mechanical performance degradation of polymers [20, 21]. More importantly, the thermally conductive behaviors of the resultant composites can be tuned by configurational/microstructural designs of the preconstructed 3D graphene networks, such as designing anisotropic thermally conductive networks for enabling directional conducting behavior, which provides unique flexibility and versatility for composite fabrication and would significantly broaden the application of the asfabricated composites.

Although great progress has been made, hitherto, the evolution of using preconstructed 3D networks of graphene sheets for fabricating thermally conductive polymer composites has not been discussed in depth and recent progress has also not been well recognized and analyzed. To the best of our knowledge, there remains a lack of comprehensive summaries and guidance on how preconstructed graphene 3D conducting networks can be designed for functionalizing polymers facing thermal management applications. To this end, the present review aims to provide a focused and critical review on thermally conductive graphene/polymer composites and highlight the recent advancements in designing novel composites with preconstructed graphene networks as fillers. The characteristics of this review include: (1) the key factors that affect the thermal conductivity of graphene/polymer composites and strategies for achieving high thermally conductive properties are reviewed in detail; (2) the reasoning behind using the preconstructed 3D graphene networks for fabricating thermally conductive polymer composites is discussed in-depth; (3) the potential applications toward thermal managements of the graphene/polymer composites, such as thermal interface materials (TIMs), phase change materials (PCMs), photothermal conversion materials, and Nano-Micro Lett. (2022) 14:129 Page 3 of 40 129

thermal switches, are demonstrated; and (4) the challenges and perspectives regarding the development of preconstructed graphene 3D networks and their thermally conductive polymer composites are also presented.

2 Factors Affecting Thermal Conductivity of Composites Functionalized with 3D Graphene Networks

Focusing on polymer composites with graphene as fillers, the main factors that influence the thermal conductivities include: (1) intrinsic properties of graphene in terms of sheet quality, lateral size, thickness (layer number), aspect ratio, and interfacial compatibility with polymer matrix; (2) dispersion and distribution of the graphene in polymer composites; and (3) graphene loading level (Fig. 1).

2.1 Effects of Intrinsic Properties of Graphene Sheets on Thermal Conductivity of Composites

The strong covalent sp² bonding between carbon atoms as well as the unique 2D crystal structure that can restrain phonon scattering during heat transfer endow graphene with

ultrahigh thermal conductivity. The heat in graphene sheets is predominantly transferred through phonon vibrations [30-32]. Previous studies have revealed that the existence of atomic defects can significantly reduce the thermal conductivity of graphene [33]. Usually, 3D graphene conductive networks can be obtained by assembling of graphene oxide (GO) building blocks followed by chemical/thermal reduction. However, the graphene sheets derived from mildly reduced GO often present large defect density and residual functional groups on the surface, which would shorten the long phonon mean free path of graphene by phonon scattering and cause heat loss, leading to degradation in thermal conduction (Fig. 2) [34–37]. Among all the reduction methods, high-temperature annealing of GO has been considered an effective approach in largely removing the oxygen functionalities and healing the lattice defects, ensuring high thermal conductivity [38, 39]. For instance, Li et al. reported that thermal annealing of graphene aerogel (GA) at 2800 °C increased the thermal conductivity of the GA/ epoxy composite from 1.63 to 6.57 W m⁻¹ K⁻¹ [40]. An et al. reported that the thermal conductivity of epoxy composites enhanced by graphene foam (GF) increased with the annealing temperature of the GF, and the epoxy composite

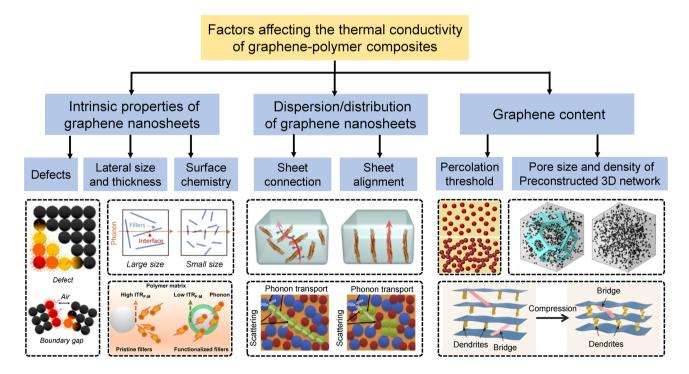


Fig. 1 Factors affecting thermal conductivity of polymer composites functionalized by graphene 3D networks [22–29]





129 Page 4 of 40 Nano-Micro Lett. (2022) 14:129

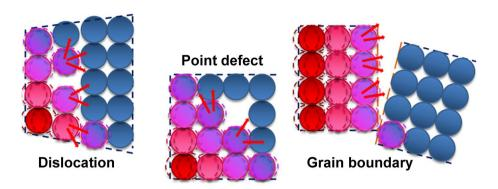


Fig. 2 Schematic illustrations of phonon scattering in crystalline materials caused by defects [37]

containing 2800 °C-annealed GF showed a superb thermal conductivity of 35.5 W m⁻¹ K⁻¹ with a graphene loading of 19.0 vol% [41].

The lateral size and thickness (layer number) of graphene sheets also significantly affect thermal conductivity of the as-formed networks. Theoretically, increasing lateral size is beneficial for enhancing thermal conductivity of graphene sheets and hence performances of composites since the sheet edge can scatter phonons (Fig. 3) [37, 42, 43]. It has also been noted that using fillers with smaller sizes would generate more interfacial area between the filler and polymer and lead to higher surface energy, making it more difficult to achieve uniform dispersion. On the basis of the simulation results reported by Su et al., in the length range of 0–16,000 nm, the thermal conductivity of infinite wide graphene nanoribbons increased with the length and eventually tended to be constant, and the thermal conductivity of graphene nanoribbons also increased with the width [44]. Hitherto, substantial efforts have been made to fabricate high-performance graphene materials by using large graphene sheets [38, 45, 46]. Besides, sheet thickness is another factor that affects thermal conductivity of graphene by interlayer phonon coupling effect. Ghosh et al. reported that the thermal conductivity drastically decreased from $2800 \text{ W m}^{-1} \text{ K}^{-1}$ for 2-layer graphene to 1300 W m⁻¹ K⁻¹ for 4-layer graphene [47].

Compared with high-quality graphene sheets, multilayer graphene nanoplatelet (GNP) with large lateral size and high aspect ratio is a cost-effective alternative for fabricating thermally conductive polymer composites [48]. In the network formed with these nanoplatelets, the thermal conductivity enhancement is achieved due to the longer phonon mean free path, lower interfacial density, and larger contact area

between the nanosheets, which could ensure minimal phonon scattering and heat loss [49, 50]. Shen et al. reported that the epoxy-based composite made from multilayer graphite nanoplatelets with large aspect ratios possessed thermal conductivity even higher than those containing monolayer or few-layer graphene at the same graphene loading [51]. Note that, for situations where ultra-high performances of the materials are required, the use of ultrathin and large graphene sheets is still preferred despite the cumbersome procedure and high cost for the synthesis processes.

For graphene/polymer composites, the large thermal resistance caused by phonon scattering at the interface between graphene sheets and matrix would hinder the efficient heat transfer seriously [52]. To reduce the interfacial thermal resistance for further increasing the thermal conductivity of the composite, surface modification of graphene sheets has been used to improve interfacial compatibility between graphene and matrices, as schematically shown in Fig. 4 [23, 37, 53, 54]. For example, the functional groups on ethylenediamine-reduced graphene aerogel (EGA) could alter the hybrid and vibration modes and increase the vibration coupling degree between carbon atoms of graphene and tetradecanol (TD) matrix, which could effectively reduce the energy loss at the interface during heat transfer. The TDbased composite made from EGA exhibited a thermal conductivity of up to 1.092 W m⁻¹ K⁻¹ at a graphene loading of 10 wt% [55]. Covalent grafting of polyamide 6 (PA6) chains onto reduced graphene oxide (RGO) sheets by in situ thermal polycondensation could improve the interfacial compatibility and reduce the contact thermal resistance between PA6 matrix and graphene. After the modification, the thermal conductivity of the GF/PA6 composite was improved to $0.847 \text{ from } 0.210 \text{ W m}^{-1} \text{ K}^{-1} \text{ of neat PA6 } [56]. \text{ It should be}$ Nano-Micro Lett. (2022) 14:129 Page 5 of 40 129

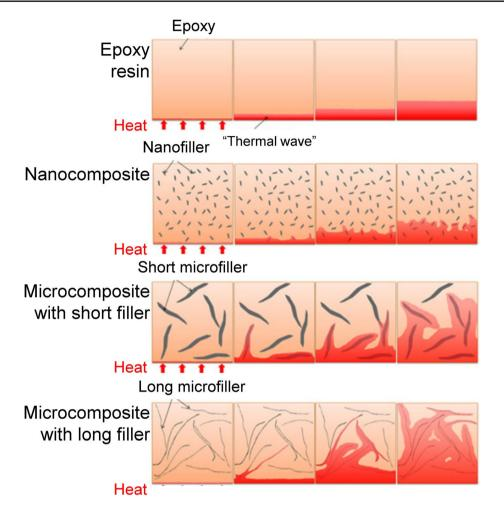


Fig. 3 Schematic illustrations showing the heat transfer in epoxy composites containing fillers with different sizes [37]

noted that the surface modification is more effective for graphene with small sheet sizes. This is because small graphene sheets in the polymer would generate more filler-matrix interfaces, which significantly hinder the phonon transportation, and the improved interfacial compatibility and enhanced thermal transfer could compensate for the reduction in the intrinsic thermal conductivity of the graphene sheets after surface modification. When the size of graphene increases, fewer filler-matrix interfaces can be formed and the quality of graphene would become the dominant factor for determining the thermal conductivity. In this case, the surface modification that decreases the intrinsic conductivity of graphene sheets would lead to significant degradation in thermal conductivity of the composites. Therefore, a critical lateral size exists for surface-modified graphene, above which the positive effect of surface modification for graphene would be suppressed. Note that the critical size is dependent on the functionalization types, matrix types and filler content [23].

2.2 Effects of Ordered Dispersion and Distribution of Graphene Sheets on Thermal Conductivity of Composites

Directional thermally conductive networks, which can provide highly effective heat transfer pathways and lead to reduced percolation threshold along specific directions, can be formed by controlling the alignment/orientation of graphene sheets in the composites. Various methods have been reported to tune the aligning behavior of graphene in polymer matrix with the aid of external forces, electric fields, and magnetic fields. For example, the controllable alignment of graphene





129 Page 6 of 40 Nano-Micro Lett. (2022) 14:129

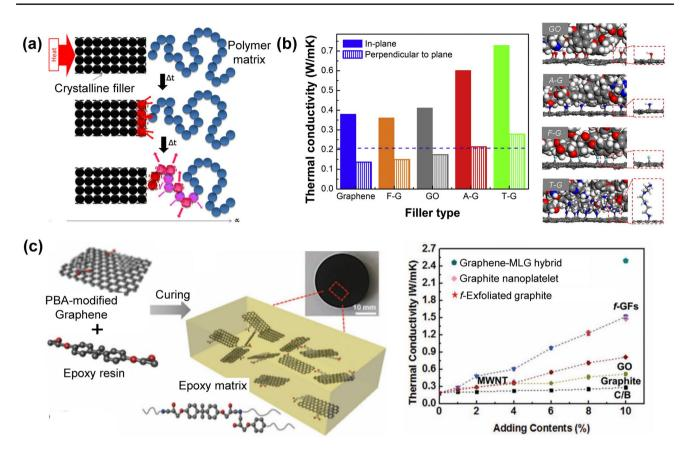


Fig. 4 a Schematic illustrating the thermal conduction mechanism at the interface between the crystal filler and the polymer [37]. b, c Enhancement of thermal conductivity of graphene/polymer composites by graphene surface modification [23, 54]

fillers in polymers can be achieved by modifying the graphene with magnetic particles and adjusting their orientation by an external magnetic field during the processing process, and the thermal conductivity of the graphene/epoxy composite made by this method is twice higher than that of the composite with randomly dispersed graphene sheets [57-59]. Despite the great progress, it is challenging to effectively tune the orientation while achieving homogeneous dispersion of graphene sheets in polymers by conventional processing methods, such as solution mixing, and melt compounding. Functionalizing polymer materials with pre-created graphene network with designed microstructures represents a promising way to allow for efficient control of graphene distribution in polymers. For example, Lian et al. prepared an epoxy composite by using a pre-created vertically aligned and interconnected graphene network, and the resultant composite exhibited excellent anisotropic thermal conductivity of 2.13 W m⁻¹ K⁻¹ along the vertical direction and 0.63 W m⁻¹ K⁻¹ along the horizontal direction at an ultralow graphene content of 0.92 vol%.

Evidently, graphene sheets can largely overlap with each other to provide highly continuous conducting pathways along the vertical direction and the thermally insulating epoxy resin that fills in the oriented graphene channels can effectively suppress the heat transfer along the horizontal direction, thus enabling the unique anisotropic properties of the composite [60]. Other efforts have also been made to tune the thermally conductive behaviors along the horizontal direction by creating hierarchical bridging structures or designing radially oriented structures [61, 62].

2.3 Effect of Graphene Contents on Thermal Conductivity of Composites

The thermal conductivities of graphene/polymer composites defer to the percolation theory, and the content of graphene is the decisive factor determining the thermal conductivity of polymer composites [63, 64]. A higher graphene content

Nano-Micro Lett. (2022) 14:129 Page 7 of 40 129

means more contact between the sheets and more heat transfer pathways in the composite, thus ensuring higher thermal conductivity [65–67]. In conventional compounding methods by directly mixing graphene with polymers, high graphene contents usually cause the formation of agglomerates/ clusters, which hinders the enhancement in thermal conductivity. This problem can be alleviated by preconstructing the conductive graphene networks [68, 69], which can ensure homogeneous distribution of graphene sheets in matrices and thus efficient enhancement in thermal conductivity. For example, Liu et al. preconstructed a graphene network, and its epoxy composite exhibited a thermal conductivity of 20.0 W m⁻¹ K⁻¹ at a low graphene loading of 4.28 wt% [70]. On the other hand, the graphene content can be easily tuned by adjusting the structure details of the preconstructed 3D graphene networks. Notably, ultrahigh graphene content and homogeneous dispersion can be simultaneously realized by reducing the pore size and increasing the density of the preconstructed 3D graphene network, enabling significant improvement in the thermal conductivity of polymer composites. For example, Mu et al. tuned the pore size of GAs by applying different reducing agents in the hydrothermal process and a higher thermal conductivity of the composites is achieved by using the preconstructed graphene network with smaller pore sizes [55]. Qi et al. synthesized a dense graphene network by a modified CVD method and demonstrated that the thermal conductivity of corresponding paraffin wax (PW) composite is 87% higher than that of the PW composite with a low-density graphene network prepared by an ordinary CVD method [71].

Typically, most reported preconstructed graphene networks are obtained by CVD synthesis and freeze-drying/supercritical carbon dioxide (CO₂) drying of their precursors including modified graphene suspension and RGO hydrogels. The insufficient interconnections between the graphene sheets in low-density graphene networks inevitably lead to large contact thermal resistance and low graphene concentration, limiting the enhancement in thermal conductivity of polymer composites [72–74]. To tackle this issue, Wu et al. filled the graphene network fabricated by CVD with graphene nanosheets (GNs) and natural rubber (NR) to increase the graphene loading in the composite (Fig. 5a) [75]. The pore size and density of graphene networks can also be tailored by controlling the drying conditions of

graphene hydrogels (GHs) to achieve better continuity of graphene conduction networks and higher graphene loading in the composite. For example, natural drying of GHs under ambient conditions is a facile and cost-effective way to generate 3D graphene networks with smaller pore size, better continuity and higher density (Fig. 5b) [76–79]. Note that excessive volume shrinkage, even structural collapse, might occur during the natural drying process and hence the polymers cannot be well impregnated into the pores of GAs, causing poor performances of the composites [76, 79–81]. Undesired volume shrinkage can be suppressed by adding fillers that can support the graphene network, or by modifying the evaporation behavior of solvents. Yang et al. synthesized a high-density RGO/GNP aerogel by air-drying, in which the conductive GNPs not only prevent the excessive volume shrinkage but also enhance the thermal conductance of the RGO network, and its 1-octadecanol phase change composite exhibited an outstanding thermal conductivity of 5.92 W m⁻¹ K⁻¹ at a graphene loading of 12 wt% [77]. Li et al. found that the structural robustness of GHs can be well improved by forming a secondary polymer (e.g., polyacrylamide) network, ensuring high resistivity to structural collapse during vacuum-drying or air-drying processes, and the polymer can be removed easily by subsequent high-temperature annealing [82]. Xu et al. developed a natural drying strategy with a pre-freezing protocol, enabling the reduction in solvent evaporation capillary force and thus effectively inhibiting volume shrinkage during the drying process [83]. Another cost-effective method to generate high-density GAs is freeze-drying a concentrated putty-like GO paste (55–100 mg mL⁻¹) followed by high-temperature annealing, by which a very high density of up to 100 mg cm⁻³ for the resulting GAs can be achieved [84].

In summary, the enhancement of the thermal conductivity for the composites is related to not only the quality and content of graphene but also the distribution and dispersion of graphene filler in the polymer matrix. Generally, heat transfer is realized through lattice vibrations within the material. Thus, to achieve satisfactory thermal conductivity of the composites, creating a highly continuous graphene network that allows for a high-speed heat transfer process in the polymer matrix is the most effective and convenient way, which can be achieved by proper processing/compounding processes.





129 Page 8 of 40 Nano-Micro Lett. (2022) 14:129

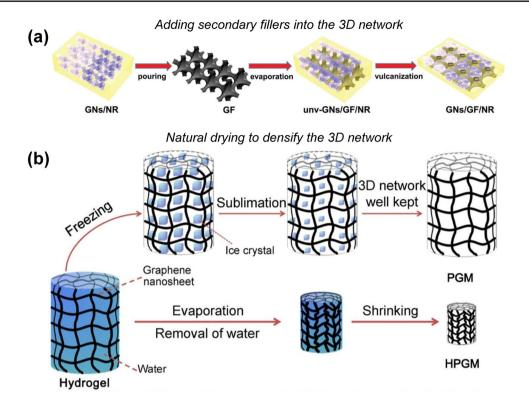


Fig. 5 a Schematic illustration of GNs/GF/NR composites with compact network [75]. b Comparison of freeze-drying and air-drying [79]

3 Constructing Graphene Networks in Composites by Blending Graphene Sheets with Polymers

Polymers are typically thermally insulative [37]. In graphene/polymer composites, the phonon scattering at the interface between graphene and polymer matrix hinders efficient heat transfer [85, 86], and the enhancement in thermal conductivity mainly relies on improving the interconnectivity of the graphene sheets. Therefore, to obtain composites with high thermal conductivity, a highly continuous thermally conductive network should be formed in polymers, in which the graphene sheets can be well dispersed and interconnected with each other to provide effective heat transfer pathways [87].

The thermally conductive network can be formed by directly dispersing the graphene sheets into polymer matrices by in situ polymerization, melt compounding, and solution mixing processes. These methods are very efficient and convenient for mass production. For example, Colonna et al. prepared graphene/poly(cyclic butylene terephthalate) (PCBT) composites by in situ ring-opening

polymerization of cyclic butylene terephthalate with GNPs uniformly dispersed in the monomers [88]. Compared with the in situ polymerization method, directly blending polymers with graphene sheets is a more time-saving and scalable method to fabricate thermally conductive composites. Polymers can be dissolved in appropriate organic solvents or melted to possess flowability at elevated temperatures (for thermoplastic polymers, e.g., PA6, polypropylene (PP), and high-density polyethylene) [89], enabling favorable processability.

The challenge in the process of dispersing graphene sheets in polymers by the above-mentioned methods is the easy aggregation of graphene sheets during the blending processes as the van der Waals forces and π – π interactions between graphene sheets are stronger than the interactions between graphene and polymers. To tackle this issue, various methods, such as adding surfactants/ additives and modifying the surface of graphene sheets are developed. The addition of surfactants can lower the surface tension between the solid graphene sheets and polymer liquids, which is effective in promoting the dispersion of graphene sheets and suitable for many polymer systems.

Nano-Micro Lett. (2022) 14:129 Page 9 of 40 129

The additives that possess good compatibility with both graphene and polymer matrices can be added during the compounding process. Chen et al. reported that the presence of GO in graphene/PA6 composite can improve the dispersion of graphene in PA6 as the GO can simultaneously interact with graphene by π - π interactions and with PA6 by forming covalent bonds [90]. Surface modification of graphene sheets relies on grafting functional groups or components that are compatible with polymers onto the graphene to facilitate the dispersion of graphene in the polymers [91]. For example, modifying graphene sheets with polydopamine (PDA) results in numerous hydrogen bonds between the modified-graphene and the polyvinyl alcohol (PVA) matrix, leading to a uniform dispersion of graphene in PVA and thus a more effective thermal conduction network in the composite [92]. However, it should be noted that the residual surfactants and additives in the composites might adversely affect their ultimate performances [93, 94].

Alternatively, the addition of second thermally conductive fillers with specific configurations is also effective for improving thermal conductivity of graphene/polymer composites on the basis of the synergistic effect between different conductive fillers [95]. For example, the synergistic effect of 2D graphene sheets and 0D Al₂O₃ particles can reduce the aggregation of graphene in polylactic acid (PLA) and the contact thermal resistance at the interface of fillers, resulting in an enhanced thermal conductivity of the graphene/Al₂O₃/PLA composite [96]. The synergistic effect between 2D graphene sheets and 1D conductive fillers can improve the interconnection between graphene sheets to enhance the continuity of the conductive network. For instance, the addition of 2 wt% multi-walled carbon nanotubes (MWCNTs) can increase the thermal conductivity of the graphene/polycarbonate composite by 23% as compared with the composite without the MWCNTs at the same graphene content [97]. Adding third organic or inorganic phases into graphene/polymer composites could allow graphene sheets to be selectively dispersed in polymer matrices outside the third phases, which is beneficial for forming more continuous graphene networks at lower filler loadings on the basis of the volume exclusion effect [98–103]. For example, the introduction of PLA into the graphene/polystyrene (PS) composite enables a selective dispersion of the graphene sheets in the PS phase, which significantly reduced the percolation threshold [104].

In summary, in the above-mentioned methods to fabricate thermally conductive graphene/polymer composites, the aggregation of graphene sheets cannot be effectively avoided during direct blending/compounding processes, and thus the efficient thermal conducting networks can usually be formed at high graphene loadings, resulting in limited thermal conductivities and even degraded mechanical properties of the composites. Moreover, the conventional fabrication methods suffer from poor controllability of the filler distribution and configuration of conducting graphene network in polymers, resulting in composites with monotonous functions.

4 Preconstruction of Isotropic Graphene Networks and Their Thermally Conductive Composites

Preconstruction of 3D graphene networks followed by back-filling of polymers can enable the formation of efficient thermal conduction pathways and the fine control of graphene dispersion in composites, representing an effective way to fully utilize graphene for functionalizing polymers (Fig. 6). Because of the high continuity and integrity of the preconstructed 3D graphene networks in polymer matrices, outstanding thermal conductivities of the as-fabricated composites can be achieved even at ultralow graphene contents (Table 1). The isotropic graphene networks exhibit a disordered structure, in which thermal conduction is uniform in all directions. The typical fabrication strategies of isotropic graphene networks include self-assembly, the use of templates, and 3D printing method [105–107].

4.1 Self-Assembly Method

Fabrication of 3D graphene networks by self-assembly relies on forming bonding, cross-linking, or physical interactions between the graphene precursors (mainly GO and RGO), through which a balance between the electrostatic repulsive forces and the bonding interaction is achieved, ensuring the integrity of the 3D interconnected networks while preventing the excessive aggregation of the graphene components [122, 123]. The functional groups on the GO and RGO sheets endow them excellent solution processability, and the regulation of interactions between the sheets can be easily realized by partially removing the surface oxygenated groups with hydrothermal reduction and/or chemical





129 Page 10 of 40 Nano-Micro Lett. (2022) 14:129

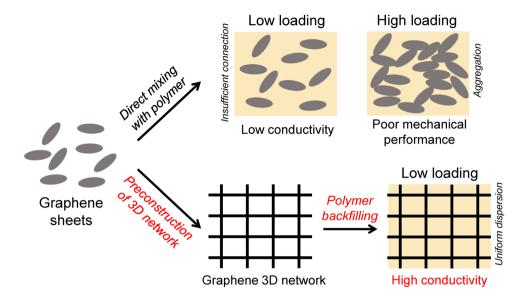


Fig. 6 Schematic illustrating the graphene dispersion in polymer composites fabricated by different compounding methods

reduction, enabling the formation of 3D graphene architectures by the self-assembly (Fig. 7) [123–127]. Hydrothermal treatment is an simple yet effective method to reduce GO in aqueous mediums at elevated temperature and pressure for forming 3D GHs [123, 128]. Similarly, chemical reduction relies on the reducing agents used, such as ethylenediamine (EDA) [129, 130], ascorbic acid (VC) [131, 132], ammonia [133] and hydrazine hydrate [134, 135]. Compared with hydrothermal method, chemical reduction allows for a faster reaction rate under lower temperatures or even ambient conditions [136]. Among all the reported reducing agents, VC can reduce the GO to induce a mild gelation and would not generate toxic gaseous products during the reduction process, resulting in uniform 3D networks [137]. To improve the manufacturing efficiency, a well-recognized treatment strategy has been widely used by adding reducing agents into hydrothermal systems [8, 131, 138]. For example, the addition of EDA into a dispersion of GO can significantly decrease the hydrothermal time and also introduce amino functional groups onto the RGO sheets to enhance the interlayer interactions, through which the as-obtained GA exhibited better structural robustness [138]. Tang et al. reported that paraphenylene diamine can facilitate the reduction in GO to form a 3D hydrogel and functionalize the surface of GO sheets by grafting reaction, which can effectively prevent the volume shrinkage of the 3D RGO structure during the hydrothermal process [72]. Zhang et al. prepared a GA by hydrothermal treatment of a GO hydrosol with the presence

of EDA followed by freeze-drying and high-temperature annealing, and its silicone rubber composite presented an outstanding thermal conductivity of 1.26 W m⁻¹ K⁻¹ (448% enhancement) at an ultralow GA loading of 0.50 wt% [139]. Note that adding the additives (e.g., water-soluble polymers and multivalent metal ions) that can interact with the GO sheets into the precursor dispersion can also induce the gelation of GO sheets, leading to the formation of integrated graphene networks upon proper post-treatments including thermal annealing, hydrothermal synthesis, and freeze-drying (Fig. 7c–e) [125–127].

4.2 Isotropic Template-Assisted Assembly Method

In the template method, isotropic graphene 3D networks are formed by growing/depositing graphene layers on the skeletons of porous templates via chemical vapor deposition (CVD) or impregnation with graphene dispersions, and the templates can be removed by post-treatments [140–142]. Popular templates include Ni foam for CVD method [143, 144] and polymer sponges (e.g., polyurethane (PU) sponge [145] and melamine sponge [146]) for the impregnation method.

Growing graphene on the template via a CVD method can generate 3D networks composed of ultra-thin and high-quality graphene layers, which typically possesses better thermal conduction than the network formed with RGO.

Table 1 Comparison of fabrication methods for thermally conductive graphene/polymer composites

Methods	Advantages	Disadvantages	Materials	Thermal conductivity (W $m^{-1} K^{-1}$)	Filler loading	References
Solution mixing	Simple preparation process	Organic solvents are needed	GNP/PVA	13.4	10 wt%	[92]
	Low processing tem- perature	Aggregation of graphene sheets	GO/SR	0.34	0.1 wt%	[108]
	Easy incorporation of functional components		GNP/PVB	4.521	30 wt%	[109]
			Graphene/PE	1.84	10 wt%	[110]
			Graphene/PP	1.53	10 wt%	[110]
			Graphene/PVA	1.43	10 wt%	[110]
			Graphene/PVDF	1.47	10 wt%	[110]
			Graphene/BE	0.542	1.45 vol%	[111]
			GO-PDA/PS	4.56	0.96 vol%	[112]
Melt mixing	High productivity	High processing tem- perature	GNP/PC	1.13	20 wt%	[97]
	Simple preparation process	Decomposition of func- tional components				
		Restricted to thermoplas- tic materials	RGO/PA	5.1	5 wt%	[113]
		Aggregation of graphene sheets	GNP/PC	7.3	20 wt%	[50]
In-situ polymerization	Lower contact thermal resistance between graphene and polymer	Complex preparation process	Graphene/PA6	0.416	10 wt%	[14]
		Limited productivity	Graphene-MLG /Epoxy	5.1	10 vol%	[63]
			Graphene-GO/PA6	2.14	10 wt%	[90]
			f-G/PDMS	0.761	2 wt%	[114]
			GNPs/Epoxy	1.5	2.8 vol%	[51]
			GNP/PCBT	2.49	30 wt%	[88]
Pre-constructing 3D networks	Capability in fabricating highly conductive com- posites with ultralow filler content	Complex preparation process	GHF/Epoxy	35.5	19.0 vo1%	[41]
	Uniform filler dispersion	Relatively high process-	DAGF/Epoxy	62.4	13.3 vol%	[115]
	Efficient control of distribution/alignment of fillers	ing costs	GA/Epoxy	20	2.30 vol%	[70]
	Composites with novel		GNPs/GF/NR	10.64	5.78 vol%	[75]
	performances can be fabricated		VAIGN/Epoxy	2.13	0.92 vol%	[60]
			GWFs/PI	3.73	12 wt%	[116]
			MGF/GF/PDMS	1.08	2.7 vol%	[28]
			GF/mGNPs/PVDF	6.32	9.07 vol%	[117]
			c-GA/MF/PEG	1.32	4.6 wt%	[118]
			Graphene/PA6	0.69	0.25 wt%	[119]
			GA/Epoxy	2.69	1.11 vol%	[120]
			GNPs/RGO/Epoxy	1.56	21.4 wt%	[9]
			GF/Epoxy	8.04	6.8 wt%	[121]

SR silicone rubber, PVB polyvinyl butyral, PE polyethylene, BE Bio-based polyester, PC polycarbonate, PA polyamide, MLG multilayer graphene, f-G functionalized grapheme, PCBT poly-cyclic-butylene terephthalate, GHF graphene hybrid foam, DAGF dual assembled graphene framework, VAIGN vertically aligned and interconnected graphene network, GWF graphene woven fabric, MGF multilayer graphene flake, mGNP modified graphene nanoplatelet, c-GA carbonized graphene aerogel

However, the challenge of this method lies in preventing the structure collapse during the template removing process because the as-formed graphene networks are typically very brittle [140]. Great efforts have been made to solve the above-mentioned problems (Fig. 8) [147]. For example, Chen et al. coated a PMMA layer on a Ni/graphene foam





129 Page 12 of 40 Nano-Micro Lett. (2022) 14:129

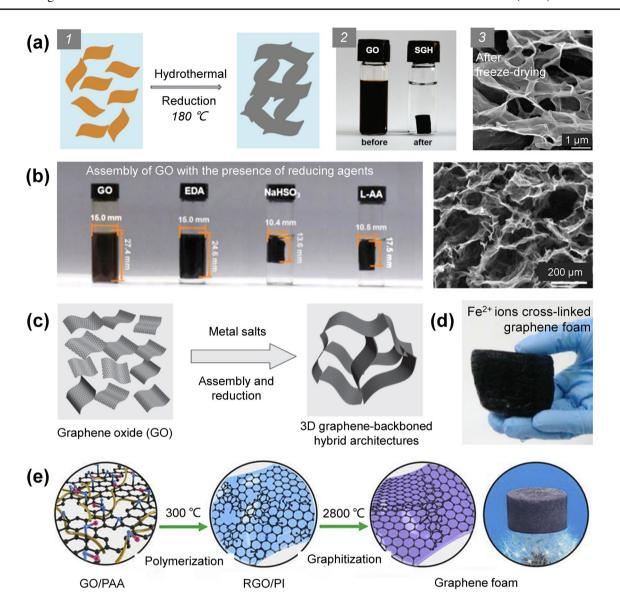


Fig. 7 a Schematic of formation of networks during hydrothermal reduction in microscale, optical photographs of GO suspension and GHs formed by hydrothermal reduction and the scanning electron microscope (SEM) image of the graphene network [123]. b Optical photographs of GO suspension and GHs formed by chemical reduction and the SEM image of the graphene network [124]. c-e Schematics of the microscopic mechanism of the formation of graphene 3D networks induced by adding multivalent metal ions and water-soluble polymers and optical photographs of the graphene foams formed after post-treatment [125–127]

to reinforce the structure before the Ni template etching process, which effectively prevents the structural collapse of graphene network, and the PMMA layer can be easily removed by acetone [140]. To date, this method has been widely used in enhancing the graphene network. Yang et al. combined the template method with self-assembly to fabricate 3D graphene networks. In a typical process, the Ni foams were first dipped into GO/GNP/VC mixture followed by hydrothermal treatment and freeze-drying to generate a

hybrid graphene aerogel (HGA) inside the Ni foam template. Additional graphene was grown subsequently on the HGA/ Ni foam via a CVD approach, and the freestanding GF/HGA can be obtained by removing the Ni foam template. The construction of the HGA structure in the Ni foam template can effectively suppress the massive expansion and destruction of the graphene network by gaseous products during the CVD process. Moreover, the HGA network also provides thermal conduction pathways to enhance the thermal

Nano-Micro Lett. (2022) 14:129 Page 13 of 40 129

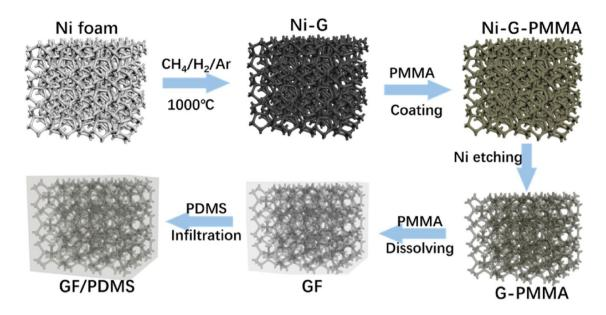


Fig. 8 Schematic of synthesis of GF and the GF/PDMS composite by isotropic template-assisted assembly method [147]

conductivity, and its paraffin wax composite delivers a thermal conductivity of $1.82~W~m^{-1}~K^{-1}$ along with outstanding shape stability [148].

Besides, graphene networks can be obtained by depositing graphene sheets on the skeleton of polymer sponge templates by vacuum-assisted impregnation, and the templates can be removed by pyrolysis. For example, Liu et al. immersed a PU foam into a dispersion of graphene, and the foam was then dried after suction filtration or centrifugation. The surface of the PU foam skeleton was covered by a continuous graphene layer, and a freestanding graphene 3D network was obtained after the pyrolysis of the PU foam. In the above-mentioned work, the as-fabricated epoxy composite exhibited a thermal conductivity of 8.04 W m⁻¹ K⁻¹ at a graphene content of 6.8 wt%, which is 4473% higher than that of pure epoxy resin [121]. In another work by Xue et al., melamine foams (MFs) were used as the template, which were dipped into a GO/ GNP/ VC dispersion followed by hydrothermal treatment to obtain hybrid hydrogels, and corresponding graphene networks were obtained by freeze-drying and carbonization. The PCM composed of such a hybrid graphene network and PW had a high thermal conductivity of 1.46 W m⁻¹ K⁻¹ at a filler content of 4.89 wt% [149]. In addition, mixing the polymeric microspheres with GO could enable the selected distribution of GO sheets in the gap between polymer spheres, providing an alternative strategy to generate highly continuous 3D graphene networks in polymer composites [150]. Meanwhile, the polymer microspheres as sacrificial hard templates can be easily removed by organic solvents to generate freestanding 3D graphene networks [151]. Although using polymer templates to induce the assembly of graphene sheets provides a cheaper and more scalable way to generate graphene networks than CVD method [121, 152], further efforts are required to realize high quality of the as-fabricated graphene networks, which is the key for achieving high thermal conduction [121, 152].

4.3 3D Printing Method

As a newly emerged manufacturing technology that promises high design freedom, 3D printing can be used to accurately produce objects with complex shapes/structures [153]. The outstanding solution processability of GO and RGO suspensions makes it possible to form viscous GO or RGO inks that can be printed to generate 3D structures, and corresponding graphene architectures can be obtained by post-treatments including freeze-drying and chemical/thermal reduction [154]. By designing the printing process, 3D graphene networks and corresponding functional composites can be fabricated easily on demand to meet requirements for diverse application scenarios [155–157].

Designing of highly printable inks with appropriate rheological properties is the key to applying 3D printing technique





for generating 3D graphene architectures. In addition, posttreatment protocols, such as drying and thermal annealing after printing, should be carefully designed to convert the 3D printed wet materials to freestanding structures. The posttreatments can also largely determine the quality (e.g., shape fidelity, mechanical properties) of the printed devices. Ma et al. designed an aqueous GO ink, which presents favorable 3D printability even at a low solid concentration without requiring additional additives or freeze operations. With this ink, 3D graphene networks with desired configurations were easily fabricated via 3D printing followed by freeze-drying, chemical reduction, and thermal annealing [158]. Zhang et al. also reported an aqueous GO/EDA ink that can be injected into a 3D printed template, and a corresponding graphene hydrogel was obtained by hydrothermal treatment. By subsequent freeze-drying and thermal annealing, the solvents and polymer templates can be easily removed, resulting in freestanding cellular graphene networks [159]. Zhu et al. used fumed silica powder as a removable additive to modify rheological properties (e.g., viscosity, shear yield stress and shear thinning behavior) and printability of GO inks. An organic solvent bath with isooctane was used to effectively prevent the nozzle clogging and structural collapse during the printing process [160]. Besides, other GO-based ink modification strategies by adding polymers, like polyethylenimines and polyethylene glycol (PEG), were also reported, which can significantly increase the ink modulus and viscosity for 3D printing [161].

In summary, preconstruction of isotropic graphene 3D networks followed by compounding with polymers is a simple and effective strategy to create thermally conductive composites, through which significant enhancement of thermal conductivity can be easily realized even with very low graphene loadings. However, the resulting composites generally exhibit isotropic heat conductance and monotonous conducting behaviors, which limit their potentials for advanced thermal management applications.

5 Preconstruction of Anisotropic Graphene Networks and Their Conductive Composites

The composites with anisotropic graphene networks can benefit from the anisotropic thermal conductivities of the conducting networks for enhancing heat transfer along with specific directions even at low graphene loadings. Due to the unique 2D layered structure and high intrinsic in-plane

thermal conductivity of graphene sheets, their alignment can be controlled to form anisotropic graphene networks with high continuity along specific directions, providing highly efficient thermally conductive pathways [162, 163]. Compared with the composites with an isotropic graphene network, the anisotropic graphene/polymer composites can exhibit much higher thermal conductivity along selected directions at the same graphene loading because the continuity of the heat transfer pathways is less affected by the thermally insulating polymers [164–166]. This directional heat transfer capability enables a great potential for applications as TIMs and thermal spreading materials (TSMs) [167, 168]. Intuitively, successful preconstruction of anisotropic graphene networks relies on fine regulating the orientation of graphene sheets and achieving favorable robustness of the as-formed structure. Hitherto, various methods such as selfassembly, directional freeze-casting, and template method have been reported, all of which provide feasible routes for producing anisotropic graphene networks.

5.1 Self-Assembly Method

Creating anisotropic graphene networks by self-assembly is a simple method that allows on-step synthesis of desirable structure without requiring complex processing procedures. However, it is quite challenging to control the alignment of graphene sheets during the assembly process, which requires rational compositional design of precursors. One of the most commonly used methods to achieve anisotropy of graphene structure is to form GO liquid crystals in precursor suspensions, and the orientation behavior of the graphene sheets in liquid crystals can be transferred to the ultimate macroscopic 3D network after the assembly process [169].

According to Onsager's theory, 2D sheets in dispersions can form liquid crystals once the concentration exceeds a critical value [170, 171]. Compared with pristine graphene that has very limited solubility/dispersibility either in water or organic solvents, GO has outstanding dispersibility and thus the capability for forming liquid crystals because of its rich surface chemistry. With increasing the GO concentration, there is an isotropic-nematic phase transition of GO sheets (Fig. 9a) [171], and the nematic phase of GO liquid crystals could be transformed into layered phase [172–174]. Note that the reduction of GO

Nano-Micro Lett. (2022) 14:129 Page 15 of 40 129

sheets that removes the oxygenated groups and extends the rigid domains can also contribute to the formation of the liquid crystals in the dispersion and then facilitate the formation of an anisotropic structure in the resulting 3D network [175]. Based on this principle, controlling the reduction of GO to induce the formation of liquid crystals during the self-assembly process represents a promising way to prepare anisotropic graphene networks [175]. Wang et al., fabricated anisotropic GAs using HI-assisted hydrothermal treatment followed by freeze-drying. They revealed that a highly orientated porous structure of the

GAs can be formed when the graphene content is higher than a threshold value, whereas the GAs fabricated with low-concentration GO precursors present an isotropic structure [176]. Yao et al. found that strong alkalis (e.g., KOH) can facilitate the formation of GO liquid crystals even at low concentrations, and the as-formed highly ordered microstructure can be inherited to the ultimate GAs upon applying hydrothermal reaction followed by freeze-drying (Fig. 9b, c) [175].

The orientation of GO liquid crystals can be further tuned by creating shear flow during the processing processes. For

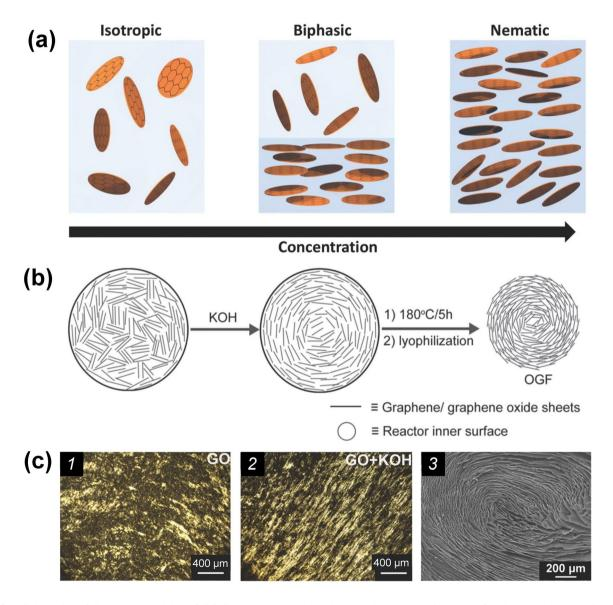


Fig. 9 a Schematics of the phase transition of GO liquid crystal with the increase in concentration [171]. **b** Microscopic schematics of the formation of the anisotropic graphene 3D network by the orientation of GO liquid crystal [175]. **c** Polarized-light optical microscope and SEM images of the anisotropic graphene 3D network formed by the orientation of GO liquid crystal [175]





example, in the filtration process of graphene dispersion, the orientation direction of graphene sheets is perpendicular to the direction of the liquid flow [177, 178], while in wet spinning, the orientation direction of graphene sheets is parallel to the flow direction [179]. Li et al. reported an interesting method to tune the orientation of GO sheets by creating tilted flowing. They found that repeatedly tilting the mold containing pre-formed GO liquid crystals can impel the graphene liquid crystals to possess a long-range order through flowing and an anisotropic GA was obtained after proper reduction and drying, in which the alignment of RGO sheets along the flow direction can be observed. The thermal conductivity of the GA/paraffin composite along the graphene orientation direction reached 1.2 W m⁻¹ K⁻¹, which is nearly 3 times of the thermal conductivity perpendicular to the orientation direction of graphene sheets [180]. In another work reported by the same group, GO liquid crystals were loaded into a syringe and a more uniform sheet alignment was achieved by moving the pistons to generate shear forces [181]. Similarly, experimental results show that the alignment of graphene sheets along the flow direction in nozzle can be achieved by the shear stress during 3D printing process, resulting in an anisotropic porous structure in the filaments after freeze-drying [182, 183]. Some experimental studies confirm that the heat flow can also affect the orientation of GO liquid crystals. Huang et al. reported that creating temperature gradients in the GO dispersion by directional heating during the hydrothermal process can facilitate the alignment of GO sheets and lead to the formation of anisotropic GAs after freeze-drying and microwave treatments. As a result, the thermal conductivity along the alignment direction of the anisotropic GA/paraffin composite can reach 1.074 W m⁻¹ K⁻¹ at an extremely low graphene loading of 0.32 vol% [162]. Moreover, other methods such as adding polymer components or adjusting the solvent polarity are also effective in affecting the orientation of graphene sheets during the self-assembly process, resulting in GAs with well-arranged or layered microstructures [184–186].

5.2 Directional Freeze-Casting Method

Directional freeze-casting is another simple yet effective method for fabricating graphene networks with orientated porous structures, which enables precise structural controllability, easy scalability, and versatility [187, 188]. This technique is typically applied on wet graphene systems such as GHs and GO dispersions [189, 190]. By applying a temperature gradient in a GO/graphene suspension or GH during the freezing process, ice crystals could grow along the direction of the temperature gradient while excluding the graphene sheets, leading to close packing of graphene in the gap between ice crystals and the formation of anisotropic graphene walls. After freeze-drying, anisotropic GAs with highly oriented porous structures can be obtained (Fig. 10) [40, 120, 189, 191, 192].

Using the directional freeze-casting method to construct anisotropic graphene structures has been widely demonstrated for fabricating high-performance thermally conductive materials in recent advancements. For example, Lian et al. fabricated an anisotropic GA with GO liquid crystal dispersion as the precursor. After backfilling with epoxy, the composite exhibited a through-plane thermal conductivity of $2.13 \text{ W m}^{-1} \text{ K}^{-1}$ at a graphene loading of 0.92 vol% [60]. It is worth noting that this method is very versatile and works well for various precursor systems with a wide range of graphene concentrations. In particular, more ordered structures can be generated by using GHs as precursors because the partially reduced GO sheets in the GHs are less hydrophilic and show considerable repulsive forces to the ice crystals [120, 193]. For example, Li et al. used a GH as the precursor to obtain a GA with highly anisotropic structures by the directional freeze-casting method and the resulting epoxy composite exhibited an excellent vertical thermal conductivity of 6.57 W m⁻¹ K⁻¹ at an ultralow graphene loading of 0.75 vol% [40].

The most significant advantage of using the directional freeze-casting method to fabricate graphene 3D networks is its high controllability on the alignment of graphene sheets. Through rational design of the freeze-casting process, many novel graphene 3D structures can be easily formed [194-197]. For example, bi-directionally freeze-casting method has been used to fabricate GAs with unique lamellar structures, which relies on modification of the mold with a PDMS wedge as the spacer (Fig. 11) [198, 199]. As shown in Fig. 11a, in addition to the temperature gradient along the Z direction, the existence of the PDMS wedge can generate a temperature gradient along the Y direction, ensuring that the ice crystals can grow along two directions simultaneously to form the unique layered structures [199]. Liu et al. fabricated a high-quality graphene network with a layered porous structure from a poly(amic acid) salts (PAAS)/GO Nano-Micro Lett. (2022) 14:129 Page 17 of 40 129

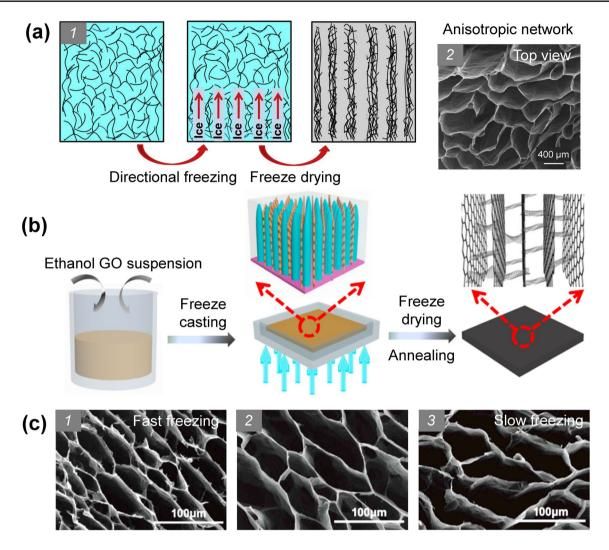


Fig. 10 a Schematic of the microscopic principle of directional freezing [189]. b Schematic of directional freezing of GO suspension and GA structure [192]. c Top-view SEM images of vertically aligned graphene networks fabricated with freeze-casting at different freezing rate and subsequent freeze-drying [40]

suspension by bi-directional freeze-casting. The conductive network composed of highly aligned and closely stacked graphene lamellae endowed the resultant epoxy composite with an excellent through-plane thermal conductivity of $20.0~\mathrm{W}~\mathrm{m}^{-1}~\mathrm{K}^{-1}$ at a low filler loading of $2.30~\mathrm{vol}\%$ [70].

In addition to the layered structures, radially aligned structures of graphene networks can be created by a modified directional freeze-casting method, as schematically shown in Fig. 12 [200]. During the freezing process, multi-directional temperature gradients are formed and ice crystals can grow radially, which can guide the alignment of graphene sheet to form a network with a corresponding radiating structure [200]. Bo et al. made further improvements on

the basis of this structure by growing tree-leaf-like graphene nano-fins on the GA skeleton surface via CVD, which can provide additional thermal pathways and significantly reduce the boundary thermal resistance [61]. More importantly, recent progress has shown that the directional freeze-casting method can be combined with advanced manufacturing techniques, such as 3D printing, to realize the fine control on the hierarchical structures of the printed graphene materials, demonstrating excellent manufacturing flexibility and versatility [201].

Another advantage of the directional freeze-casting method is that the pore size, pore wall thickness, and layer spacing of the as-fabricated graphene networks can be





129 Page 18 of 40 Nano-Micro Lett. (2022) 14:129

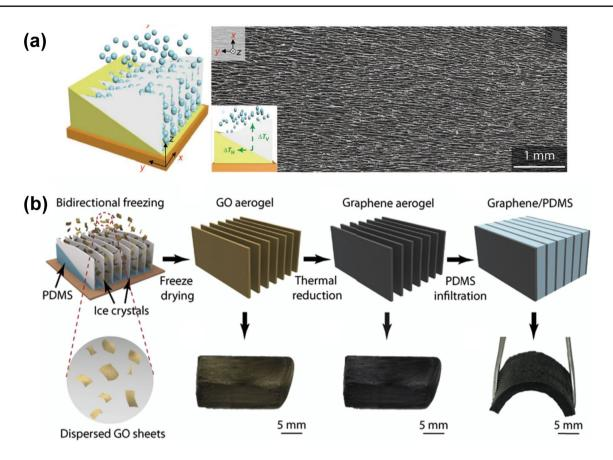


Fig. 11 Schemes of bidirectional freezing techniques and resulting scaffolds [198, 199]

tuned by adjusting the freezing parameters [202–205]. For example, Zhou et al. demonstrated that lower freezing rates could lead to larger pore sizes of the final graphene cellular network [206]. In another research, Huang et al. observed that the layer thickness and spacing distance can be reduced for the layered graphene network when higher freezing rate is applied during the bi-directional freeze-casting process (Fig. 13) [207]. Additionally, it has been confirmed that the pore size or layer spacing can be adjusted by tuning the concentration of the GO dispersion as the precursor [208–210]. Typically, using precursors with higher concentrations results in denser graphene networks [211]. Thanks to the high controllability and versatility, the directional freezecasting method shows great potential for generating 3D graphene networks to possess tunable structures, ensuring the fine control of the functionality and conductive behaviors of the resulting polymer composites.

5.3 Anisotropic Template-Assisted Assembly Method

The template method allows the materials to inherit the structure of the templates, and therefore, anisotropic graphene networks can be obtained by depositing graphene on the skeleton surface of the templates with an anisotropic porous structure (Fig. 14) [212, 213]. SiO₂ and Ni foams are commonly used anisotropic templates for materials that can be deposited by CVD method [212, 214]. Anisotropic 3D tubular graphene networks were fabricated by growing graphene layers with CVD on a home-made mesoporous SiO₂ template, which can be removed later by hydrofluoric acid (HF) solution [215, 216]. Shen et al. prepared an anisotropic template by compressing the stacked Ni foam, and a corresponding 3D graphene network with multilayer oriented structure was generated by CVD approach. This unique graphene network endowed its epoxy composite

Nano-Micro Lett. (2022) 14:129 Page 19 of 40 129

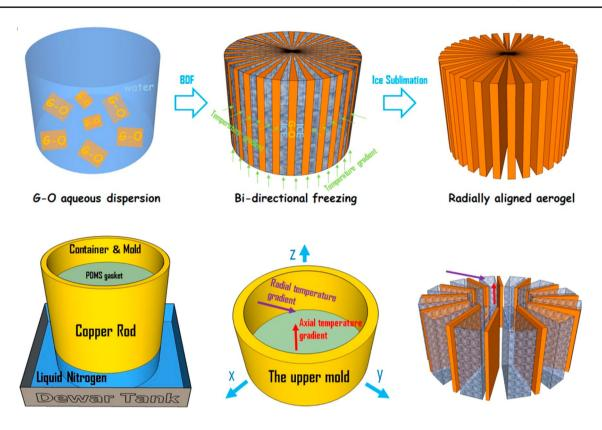


Fig. 12 Scheme of the fabrication process of radiating GA [200]

with an in-plane thermal conductivity of 8.8 W m⁻¹ K⁻¹ at a filler loading of 8.3 wt% [217]. Some naturally occurring porous materials (e.g., woods with vertically aligned micro-channels) can also serve as templates for creating anisotropic graphene networks [218–220]. For example, a GO suspension can be filled into the porous wood-based template, and subsequently a 3D graphene/carbon network with highly aligned pores can be obtained by freeze-drying and thermal annealing [221, 222]. Other porous cellulose materials, such as the waste cigarette filters, which show affinity with graphene components, have also been used as templates for preparing anisotropic graphene networks. These templates can absorb GO dispersions and finally anisotropic carbon scaffolds coated with graphene sheets can be obtained after drying and annealing [223]. Liu et al. fabricated an anisotropic graphene network by using a cigarette filter template and converted it into a thermally conductive composite by impregnating the network with epoxy resin (Fig. 14b). The composite showed an anisotropic conductive behavior with a vertical thermal conductivity of 1.2 W m⁻¹ K⁻¹ [213].

5.4 Compaction and Rolling Processes

The anisotropy of graphene networks can be realized by post-processing, such as stacking, compaction [224] and rolling [225]. Gong et al. deposited graphene on the surface of Ni meshes by a CVD method and prepared graphene woven fabrics after the removal of the Ni template. An anisotropic graphene structure was obtained by stacking these graphene woven fabrics layer by layer (Fig. 15a), which endows the PI composite with an in-plane thermal conductivity of 3.73 W m⁻¹ K⁻¹ at a graphene content of 12 wt% [116]. In another study, a hollow vertically aligned graphene tube (VAGT) with macro-anisotropic properties was obtained by rolling up graphene/Ni composite fabric followed by cutting and removing the Ni skeleton. After being infiltrated with PDMS, the composite showed a thermal conductivity of $1.7 \text{ W m}^{-1} \text{ K}^{-1}$ at the graphene loading of 4.5 wt% [226]. Dai et al. used a roller equipment to stretch and roll up the porous PU-graphene film to get a large-scale monolith, in which a vertically aligned structure is formed (Fig. 15b).





129 Page 20 of 40 Nano-Micro Lett. (2022) 14:129

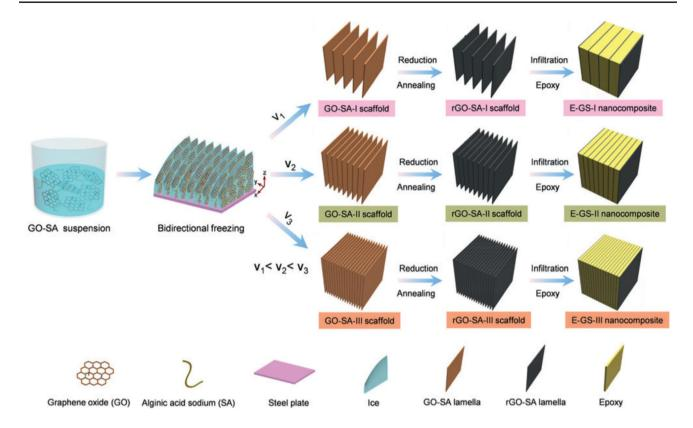


Fig. 13 Effect of freezing rate on GA layer spacing [207]

After graphitization and infiltration with epoxy resin, the resultant composite can deliver an unprecedented thermal conductivity of 62.4 W m⁻¹ K⁻¹ [115]. Rolling 2D graphene materials into 3D vertically aligned structure represents a flexible and efficient alternative to create anisotropic conducting networks. Commercially available graphene films can also be rolled up and infiltrated with polymers to fabricate high-performance thermally conductive composites [227].

In summary, designing anisotropic graphene conduction networks in composites can greatly take advantage of the intrinsic in-plane thermal conductivity of graphene sheets and enable highly efficient heat transfer along selected directions, which is very promising for thermal management applications. However, creating anisotropic graphene networks requires complicated synthesis processes, which might limit mass production. Thus, further efforts are still needed to explore more efficient and cost-effective ways, ensuring their future practical applications.

6 Preconstruction of Hybrid Graphene Networks and Their Conductive Composites

Although pure graphene networks have great potentials in forming thermally conductive pathways for polymer composites, their low density and relatively weak sheet interconnections would inevitably hinder the further improvement in thermal conductivity of their polymer composites. Thus, functional additives, especially commercially available thermally conductive materials, such as GNPs [9, 77, 228], boron nitride (BN) nanoplatelets [229–231], carbon nanotubes (CNTs) [62, 232], carbon fibers [233], cellulose nanocrystals [234], copper nanowires [235], and silicon carbide nanowires [236], are usually incorporated into the graphene networks to obtain hybrid graphene networks for enhancing the structural robustness and thermally conductive properties.

Commercial GNPs suffer from the poor processability and easy aggregation when serving as fillers. However, GNPs have higher thermal conductivities than the RGO sheets Nano-Micro Lett. (2022) 14:129 Page 21 of 40 129

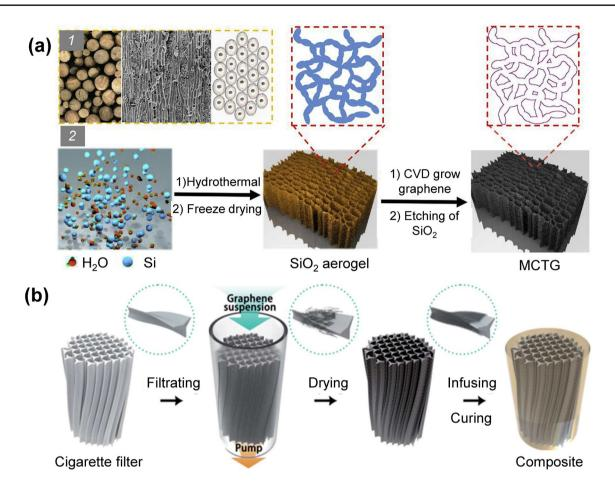


Fig. 14 Schematic illustrations of anisotropic graphene 3D networks prepared by template method and their polymer composites [212, 213]

because of their low-defect feature. To improve the thermal conductivity of graphene networks and their polymer composites, GNPs can be added into the graphene networks to form 3D hybrid networks. The graphene network serves as not only a main thermally conductive network but also a supporting framework for accommodating the GNPs and preventing their aggregation, while the presence of the GNPs can prevent excessive shrinkage of the graphene network during the fabrication process, reflecting a favorable synergy effect [237]. An et al. fabricated highly anisotropic 3D RGO/GNP hybrid networks by hydrothermal treatment of an aqueous suspension containing GNPs, GO, polyvinylpyrrolidone (PVP) and potassium hydroxide (KOH) [41]. PVP was used to facilitate the dispersion of GNPs while the KOH can restore the conjugated structures of GO sheets to induce their orderly alignment during the hydrothermal treatment. With the presence of the GNPs, the as-prepared hybrid hydrogel exhibited minimal volume shrinkage even

after air-drying followed by the high-temperature annealing at 2800 °C (Fig. 16). The epoxy composite with this hybrid network showed a through-plane thermal conductivity of 35.5 W m⁻¹ K⁻¹ at the graphene content of 19.0 vol%, much higher than that of the composite fabricated with pristine GAs without the adding of GNPs [41]. Another strategy to incorporate GNPs into the graphene network is to infill pre-fabricated GAs with GNP dispersions. After drying to remove the solvents, the GNPs can be evenly distributed in the GA framework, which improves the continuity of the thermally conducting pathways. In particular, polymer precursors can be mixed with the GNPs dispersion and infiltrated into the GFs, and corresponding composites can be formed after polymerization or thermal curing. For example, the GF/GNP/poly(1,1-difluoroethylene) (PVDF) composite fabricated using this protocol exhibited a thermal conductivity of $6.32 \text{ W m}^{-1} \text{ K}^{-1} \text{ [117]}$.





129 Page 22 of 40 Nano-Micro Lett. (2022) 14:129

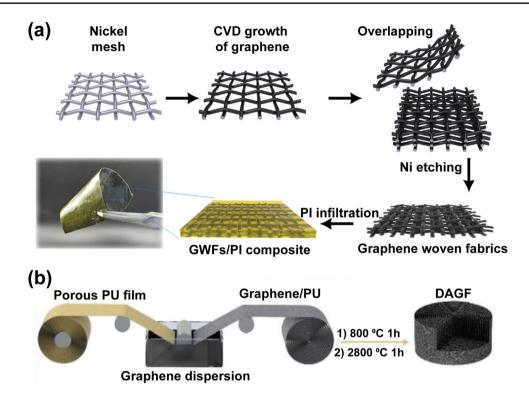


Fig. 15 The application of a compaction [116] and b rolling [115] processing in the fabrication of anisotropic graphene networks and their composites

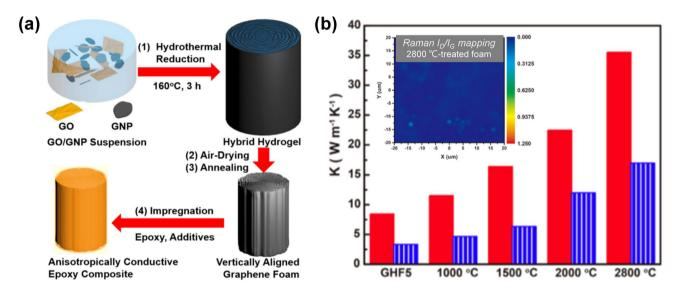


Fig. 16 a Schematic illustrating the fabrication of conductive epoxy composite with vertically aligned RGO/GNP hybrid foam. b Through-plane conductivity (red column) and in-plane conductivity (blue column) of the epoxy composite containing the vertically aligned RGO/GNP hybrid foam annealed at different temperatures (inset: Raman I_D/I_G mapping) [41]

Nano-Micro Lett. (2022) 14:129 Page 23 of 40 129

BN nanoplatelets are also ideal fillers for fabricating thermally conductive polymer composites because of their 2D layered structure, excellent chemical stability, and extraordinary anisotropic thermal conductivity [238–240]. Meanwhile, the strong van der Waals forces allow the GO or RGO networks to have sufficient binding interactions with BN, ensuring integrity of the as-prepared hybrid networks [241, 242]. Therefore, BN nanoplatelets have been used to enhance thermal conductivity of graphene/polymer composites [204]. To improve solution processability and dispersibility of BN, surface functionalization is required. For example, the modification of BN with 3-aminopropyltriethoxysilane (APTES) can endow BN with a positively charged surface, resulting in a more homogeneous GO/BN dispersion, and the modified BN with hydrophilic amino and hydroxyl groups can interact better with the negatively charged GO sheets due to the electrostatic interactions [243, 244]. An et al. synthesized a RGO/BN hybrid aerogel by hydrothermal treatment of an aqueous GO/BN dispersion. The GO provides excellent self-assembly capability to form an interconnected network, where the BN sheets can be evenly distributed in and contribute to the formation of a denser network for more efficient thermal conduction paths. As a result, the corresponding epoxy composite exhibited a very high through-plane thermal conductivity of 11.01 W m⁻¹ K⁻¹ [229]. Shao et al., found that adding of 1.6 wt% of BN nanoplatelets into the graphene/PA6 composite can enhance the thermal conductivity by 87.6% [245]. It has been elucidated that the synergy between BN nanoplatelets and graphene nanoplatelets is based on three aspects: (1) the BN nanoplatelets can fill in the voids between the graphene sheets, which improves the continuity of the thermally conducting network; (2) the interactions between graphene and BN can result in compactly stacked structure, which significantly reduces the interfacial thermal resistance; and (3) the smooth surface of small BN nanoplatelets with high aspect ratio can minimize the geometric contribution to the thermal interface resistance between fillers (Fig. 17c) [65, 246].

Additionally, CNTs are 1D carbon nanomaterials with a hollow cylindrical fiber-like structure, performing excellent thermal conductivity and mechanical properties [247, 248]. The incorporation of CNTs into graphene networks can form a secondary CNT network covered on the cell wall of the graphene skeleton, which significantly enhances the thermal transfer between graphene sheets while strengthening the

structure, ensuring the formation of a more efficient thermally conducting network (Fig. 17a) [249–251]. Liang et al. synthesized an anisotropic RGO/SWCNT hybrid hydrogel by hydrothermal treatment of an aqueous suspension of GO and single-wall carbon nanotubes (SWCNTs) and converted it into a highly conductive network by freeze-drying and subsequent high-temperature annealing. As schematically shown in Fig. 17b, the SWCNTs in the network effectively bridged the graphene sheets [62]. In addition, Liang et al. used the SWCNTs functionalized with hydroxyl group to enhance the coupling and bonding interactions between the conducting fillers and the epoxy matrix, resulting in a much lower interface thermal resistance. The thermal conductivity of the RGO/SWCNT/epoxy composite is 4 times higher than that of pure epoxy resin when the filler content is kept at 3.65 vol% [62]. Since both the graphene and CNT can be synthesized by CVD methods, an alternative method is proposed to generate graphene/CNT hybrid foams by designing a two-step CVD process with Ni foam as the template [252].

Cellulose nanofibers (CNFs) are usually incorporated into the graphene networks to improve the connectivity between GNPs while strengthening the resulting graphene-functionalized PCMs [253-255]. The cellulose/GNP network can not only accommodate the phase change material of PEG but also impart the PEG with enhanced thermal conductivity, excellent shape stability and mechanical properties [68, 256]. In another study, Wang et al. dispersed CNFs into graphene dispersions to improve the dispersibility of the graphene sheets and modify the interactions between the graphene and the template, so that the graphene sheets can be absorbed more efficiently on the template to form a highly continuous network [257, 258]. Other graphene hybrid networks, such as graphene/carbon foams, can be prepared by incorporating polymers (e.g., melamine) as carbon sources (Fig. 17d) [149, 259–261]. For example, graphene-coated hybrid carbon networks with a unique core-shell structure were obtained by annealing of the GO/melamine composite foams prepared by dip-coating [262, 263].

7 Applications

Thermally conductive graphene/polymer composites are highly promising for applications where efficient heat dissipation and thermal management are needed [1, 118,





129 Page 24 of 40 Nano-Micro Lett. (2022) 14:129

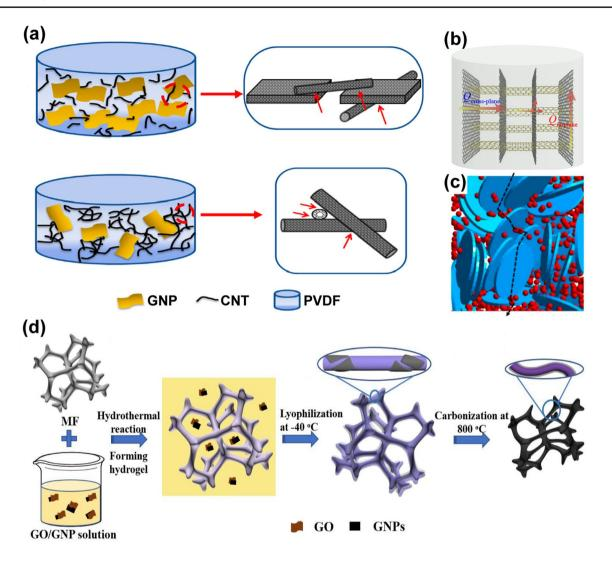


Fig. 17 a, b Schematic illustrations of synergies of GNPs and CNTs on thermal conduction [62, 251]. c Schematic illustrations of synergies of GNPs (blue slices) and BN (red spheres) [65]. d Schematic illustrating the preparation of graphene/MF foam and the derived graphene/carbon foam [149]

264–266]. For example, electrical devices (e.g., high-frequency communication equipment) generate a lot of heat during operation and the excessive heat should be dissipated or transferred away timely to avoid overheating and ensure proper functions of the devices. To tackle the overheating problem, TIMs are urgently required to improve the heat transfer between the target devices and the heat sink and promote the heat dissipation [45, 70]. In other situations (e.g., battery system and space conditioning), the system temperature should be kept within a certain range and dynamic thermal management by PCMs

or thermal switches are typically needed. PCMs can reduce temperature variation by absorbing and releasing heat via the phase change processes, and thermal switches can continuously tune the thermal transfer/dissipation behaviors by varying their own thermal conduction properties [118, 267–269] (Fig. 18). Compared with conventional manufacturing methods of graphene/polymer composites, the pre-construction of graphene networks followed by backfilling polymers enables more controllability and flexibility for fabricating high-performance thermally conductive

Nano-Micro Lett. (2022) 14:129 Page 25 of 40 129

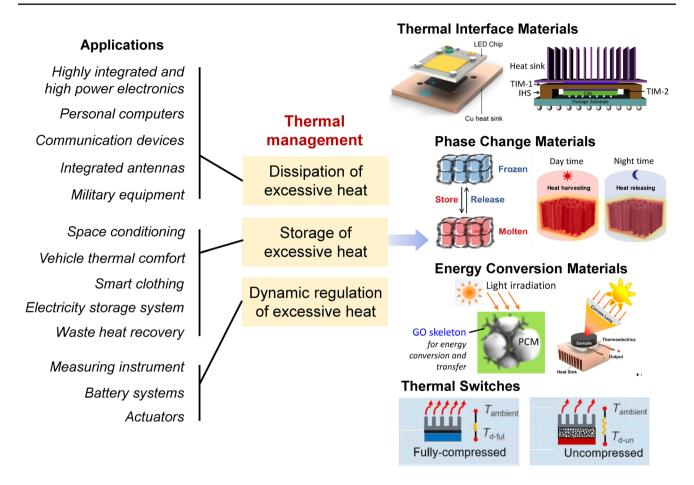


Fig. 18 Situations where efficient thermal management of excessive heat is needed and thermally conductive polymer composites containing 3D graphene networks for various applications: TIMs [6, 45], PCMs [287, 288], energy conversion materials [283, 289] and thermal switches [269]

polymer composites and would offer new opportunities to boost their applications for efficient thermal management.

7.1 Thermal Interface Materials

TIMs are a kind of materials that are located in between two components to reduce thermal resistance between them for preventing overheating of the powerful devices by efficiently transferring heat from heat-producing devices (e.g., central processing unit) to heat-dissipating components (e.g., heat sink). In addition to high thermal conductivity, an ideal TIM should also possess satisfactory mechanical properties and long-term stability, which can prevent performance failure during operation [60, 270]. Epoxy is a typical matrix used for fabricating TIMs because of its favorable mechanical properties and high thermal/chemical resistances. Thus, high-performance TIMs can be fabricated by pre-constructing highly

conductive graphene networks and subsequent backfilling and curing of epoxy resins. Li et al. synthesized an anisotropic GA/epoxy composite with a vertical thermal conductivity of 2.69 W m⁻¹ K⁻¹ at an extremely low graphene content of 1.11 vol%, showing a great potential as TIMs [120]. Hou et al. infiltrated epoxy resin into a prepared graphene skeleton, and the horizontal thermal conductivity of the graphene/epoxy composite was 55 times higher than that of pure epoxy resin at a low graphene loading of 5.5 wt%, which was suitable for being used as heat spreading materials [271]. Liu et al. inserted an anisotropic epoxy/graphene TIM in between the light-emitting diode (LED) chip and the copper plate for heat dissipation, and the results showed that the stabilized surface temperature of the LED chip is 13.2 °C lower than that of the chip with commercial silicone rubber-based TIM [70]. Although significant progresses have been made in designing graphene/ polymer TIMs, current studies focused primarily on enhancing the thermal conduction performances of materials, while





Page 26 of 40 Nano-Micro Lett. (2022) 14:129

technical issues related to practical applications (e.g., thermal expansion during operation and installation difficulties) are less considered. Further effort is also needed to develop TIMs with favorable application flexibility.

7.2 Phase Change Composites and Photothermal Conversion Materials

129

PCM promises sustainable energy conversion and can provide useful thermal management by absorbing and releasing thermal energy during its phase changing process. An ideal PCM should have high thermal conductivity, high heat of fusion, high specific heat, proper density, high melting point, high shape stability, and long-term reliability during repeated cycling. However, most of conventional pristine PCMs (e.g., paraffin wax) suffer from problems of low thermal conductivity and poor shape stability, which hinder the wide applications of these PCMs. Incorporating graphene sheets as the thermally conductive fillers into pristine PCMs is promising for enhancing their thermal conduction and comprehensive performances [272-274]. The graphene network in the PCMs can not only enhance the heat transport properties but also serve as a supporting framework to improve structural robustness of the PCMs, which enables high shape stability even at temperatures above the melting points of PCMs. For example, Liu et al. reported that the combination of an air-dried RGO/GNP hybrid network with 1-octadecanol PCM can result in a great enhancement of thermal conductivity from 0.21 W m⁻¹ K⁻¹ for the 1-octadecanol to 9.50 W m⁻¹ K⁻¹ and the resultant composite has a high melting enthalpy of 196.2 J g⁻¹ [267]. Notably, typical pristine PCMs, such as PEG, paraffin wax, n-hexadecane, and 1-octadecanol, possess favorable fluidity at elevated temperatures. Thus, high-performance phase change composites (PCCs) can be produced by backfilling the melted PCMs into the pre-constructed graphene 3D networks. Optimization of PCCs can be achieved by structural/compositional designs of graphene networks. The embedded graphene skeletons can effectively prevent the leakage of PCMs due to the capillary forces, which significantly improves the shape stability of PCCs and ensures outstanding durability for practical applications [267, 275–277].

With the rapid industrial development, the energy crisis and related water pollution problems are becoming increasingly serious. Different from non-renewable fossil resources, solar energy is considered a kind of green energy resource. Obviously, efficient conversion of solar energy to usable thermal energies represents one of the most promising and sustainable routes to relieve energy crisis and environmental issues [278, 279]. Because of the unique combination of excellent thermal conduction, phase-changing enthalpy, and photothermal conversion performance, graphene-functionalized PCCs are ideal for converting solar energy and storing thermal energy [280]. Xue et al. reported that the temperature of PCMs functionalized by graphene can reach 79.6 °C with a high photothermal conversion efficiency of 78% at one-sun illumination. Moreover, since the maximum temperature of the composite under solar light illumination is above the phase change temperature, the heat energy can be stored in the PCM matrix during the phase transition [257]. For real-life application scenarios, PCCs can be placed on the roof of buildings to keep temperature within a certain range. In the daytime, PCCs absorb solar energy for photothermal conversion and maintain the temperatures near the melting points. After the disappearance of sunlight in the night, the PCCs would release the heat through the phase transformation process to slower the indoor temperature drops [263]. In another application scenario, graphene-based photothermal conversion materials were connected to the thermoelectric conversion device to output electric energy, realizing successful photo-thermal-electric conversion [204, 240, 281, 282]. Cao et al. assembled a photo-thermo-electric conversion device by combining the graphene-functionalized PCC with a temperature differential power generator, which enables an output voltage of 144 mV under an illumination of 200 mW cm⁻² [282]. Liu et al. designed a PEG-based PCC containing a radially aligned GO/BN network, which was then assembled with a thermoelectric generator to obtain a solar thermoelectric generator. Since the unique conductive GO/BN network in the PCC endows the device with rapid heat diffusion capability to reduce local thermal accumulation, a convex lens can be applied to concentrate the solar light. Under real sunlight conditions, the output voltage and the output power density of the solar thermoelectric generator can reach 251 mV and 40.28 W m⁻², respectively [283].

7.3 Thermal Switches

In addition to the above-mentioned applications, thermal switch is an emerging application of graphene composites, Nano-Micro Lett. (2022) 14:129 Page 27 of 40 129

which provides dynamic thermal management to allow the devices to function well at dramatically varied conditions. A thermal switch can provide switchable regulation of the heat dissipation pathways via changing its thermally conducting properties. Thus, the materials for this application should be thermally conductive and their thermal conductivity should be sensitive to external stimuli (e.g., compressing and stretching). In addition, these materials are also required to have satisfactory mechanical properties and durability [193, 284]. For example, a compressive switch should have good elasticity and outstanding fatigue resistance, which could ensure long-term stability of the functions upon repeated compressive deformation during operation. It is reported that favorable thermal regulating function can be realized by preparing elastic thermally conductive graphene/polymer composites, such as composite foams. These elastic foams are designed to be poorly thermally conductive at the initial state, representing an "off" state. Upon compression, the conductivity increases because the conductive network is denser, leading to the formation of more efficient conducting pathways ("on" state) and the conductivity can be easily modulated by adjusting the degree of compression [285, 286]. For example, Du et al. fabricated a thermal switch based on an elastic graphene foam, which presents continuous tunability, wide tuning range, and fast response. The graphene foam switch provides a large (~8x) continuous adjustment of its thermal resistance from uncompressed state ("off" state) to full compression ("on" state) and can accurately stabilize the operating temperature of the target device, holding great potential for dynamic thermal management applications in electronic devices and batteries [269].

8 Conclusion and Perspective

In this review, we have discussed the recent progress in improving thermally conductive properties of graphene-functionalized polymer composites with a focus on preconstruction of 3D graphene conducting networks. Achieving high thermal conductivity for polymer composites relies on the formation of highly continuous and high-quality thermal conduction network in polymer matrices, which is the key to ensuring efficient heat transfer. Conventional processing methods, such as solution mixing and melt compounding, usually suffer from the aggregation of graphene sheets during the mixing/compounding processes, and thus effective

thermal conduction networks can only be formed at high graphene loadings, which would result in limited thermal conductivities, high cost, and degraded mechanical properties of the composites. In comparison, preconstruction of 3D graphene networks followed by backfilling polymers/ monomers provides a promising route to fabricate thermally conductive composites with improved performances. The preformed conductive networks can be well maintained during the mixing/compounding process without producing agglomeration of graphene sheets in polymer matrices, ensuring the high thermal conductivity of the as-fabricated composites at low filler loadings while avoiding performance degradation of polymer matrices. The thermally conductive behavior of the resultant composites can be modified according to practical application scenarios by configurational/microstructural designs of preconstructed 3D networks, such as designing anisotropic conductive networks for enabling directional conduction behavior, which provides unique flexibility and versatility for composite fabrication. Although significant progress has been achieved, many challenges remain and there is still much to be developed for controllable preconstruction of graphene networks and the fabrication of their composites.

- From the aspects of graphene networks, their thermal conduction is largely affected by the quality of the graphene building blocks. The most popular method to construct high-quality 3D graphene networks is using GO as the precursor for assembly followed by high-temperature annealing. The defect-free feature of thermally healed graphene can endow the 3D network with excellent thermal conductivity but would also lead to poor structural stability due to the poor interfacial interactions between the high-quality graphene sheets, which brings difficulty to subsequent compounding process, especially in mass production. Thus, scalable and efficient approaches to combine superb conductivities and good structural robustness into one high-quality graphene network are highly demanded.
- (2) Regarding the design of anisotropic networks, various methods, e.g., ice templating method, has been proved to be effective. However, the long-range order and customizability of the as-obtained graphene network still needs to be improved. Thus, some efforts should be focused on optimizing the existing methods and understanding their fundamental principles and mechanisms for achieving better controllability.





(3) Although the preconstruction of 3D graphene networks can ensure the high continuity of the conductance pathways in polymer matrix, the interfacial thermal resistance between graphene and polymer is still a critical obstacle for further enhancement of thermal conductivity of the composites. More attention should be paid to this issue, making it possible to approach the upper limit of thermal conductivity of graphene-based polymer composites.

129

Most previous efforts have been focused on improving thermal conductivity of materials. However, integrating more functions (e.g., fire-retardant and self-extinguishing properties, sensing capability, electromagnetic interference shielding, and self-adhesive property) into the graphene-based polymer composites might bring more opportunities for broadening their future applications. In addition, more investigation is needed to understand the roles of graphene-based polymer composites in practical applications for expanding their commercial potentials. At present, there is still a long way to go for scalable production and commercial application of polymer composites with preconstructed graphene conductance networks. However, the development of techniques for tuning the graphene dispersion behavior in polymer matrices will continue to support the design and preparation of next-generation functional composites for thermal management applications.

Funding Open access funding provided by Shanghai Jiao Tong University.

Open Access This article is licensed under a Creative Commons Attribution 4.0 International License, which permits use, sharing, adaptation, distribution and reproduction in any medium or format, as long as you give appropriate credit to the original author(s) and the source, provide a link to the Creative Commons licence, and indicate if changes were made. The images or other third party material in this article are included in the article's Creative Commons licence, unless indicated otherwise in a credit line to the material. If material is not included in the article's Creative Commons licence and your intended use is not permitted by statutory regulation or exceeds the permitted use, you will need to obtain permission directly from the copyright holder. To view a copy of this licence, visit http://creativecommons.org/licenses/by/4.0/.

References

 P. Zhang, J. Zeng, S. Zhai, Y. Xian, D. Yang et al., Thermal properties of graphene filled polymer composite thermal interface materials. Macromol. Mater. Eng. 302(9), 1700068 (2017). https://doi.org/10.1002/mame.201700068

- 2. K.S. Novoselov, A.K. Geim, S.V. Morozov, D. Jiang, Y. Zhang et al., Electric field effect in atomically thin carbon films. Science **306**(5696), 666–669 (2004). https://doi.org/10.1126/science.1102896
- 3. A.A. Balandin, S. Ghosh, W. Bao, I. Calizo, D. Teweldebrhan et al., Superior thermal conductivity of single-layer graphene. Nano Lett. **8**(3), 902–907 (2008). https://doi.org/10.1021/p10731872
- C. Lee, X. Wei, J.W. Kysar, J. Hone, Measurement of the elastic properties and intrinsic strength of monolayer graphene. Science 321(5887), 385–388 (2008). https://doi.org/10.1126/science.1157996
- A.K. Geim, Graphene: status and prospects. Science 324(5934), 1530–1534 (2009). https://doi.org/10.1126/science.1158877
- K.M.F. Shahil, A.A. Balandin, Thermal properties of graphene and multilayer graphene: applications in thermal interface materials. Solid State Commun. 152(15), 1331–1340 (2012). https://doi.org/10.1016/j.ssc.2012.04.034
- L. Lv, W. Dai, A. Li, C.T. Lin, Graphene-based thermal interface materials: an application-oriented perspective on architecture design. Polymers 10(11), 1201 (2018). https:// doi.org/10.3390/polym10111201
- S. Nardecchia, D. Carriazo, M.L. Ferrer, M.C. Gutierrez, F. Monte, Three dimensional macroporous architectures and aerogels built of carbon nanotubes and/or graphene: synthesis and applications. Chem. Soc. Rev. 42(2), 794–830 (2013). https://doi.org/10.1039/c2cs35353a
- 9. C. Liang, H. Qiu, Y. Han, H. Gu, P. Song et al., Superior electromagnetic interference shielding 3D graphene nanoplatelets/reduced graphene oxide foam/epoxy nanocomposites with high thermal conductivity. J. Mater. Chem. C 7(9), 2725–2733 (2019). https://doi.org/10.1039/c8tc05955a
- C. Amaral, R. Vicente, P.A.A.P. Marques, A. Barros-Timmons, Phase change materials and carbon nanostructures for thermal energy storage: a literature review. Renew. Sustain. Energy Rev. 79, 1212–1228 (2017). https://doi.org/10.1016/j.rser.2017.05.093
- A. Allahbakhsh, M. Arjmand, Graphene-based phase change composites for energy harvesting and storage: state of the art and future prospects. Carbon 148, 441–480 (2019). https:// doi.org/10.1016/j.carbon.2019.04.009
- S. Kashyap, S. Kabra, B. Kandasubramanian, Graphene aerogel-based phase changing composites for thermal energy storage systems. J. Mater. Sci. 55(10), 4127–4156 (2020). https:// doi.org/10.1007/s10853-019-04325-7
- 13. L.S. Tang, J. Yang, R.Y. Bao, Z.Y. Liu, B.H. Xie et al., Polyethylene glycol/graphene oxide aerogel shape-stabilized phase change materials for photo-to-thermal energy conversion and storage via tuning the oxidation degree of graphene oxide. Energy Convers. Manage. 146, 253–264 (2017). https://doi.org/10.1016/j.enconman.2017.05.037
- 14. P. Ding, S. Su, N. Song, S. Tang, Y. Liu et al., Highly thermal conductive composites with polyamide-6 covalently-grafted graphene by an in situ polymerization and thermal reduction

Nano-Micro Lett. (2022) 14:129 Page 29 of 40 129

- process. Carbon **66**, 576–584 (2014). https://doi.org/10. 1016/j.carbon.2013.09.041
- A.S. Patole, S.P. Patole, H. Kang, J.B. Yoo, T.H. Kim et al., A facile approach to the fabrication of graphene/polystyrene nanocomposite by in situ microemulsion polymerization. J. Colloid Interface Sci. 350(2), 530–537 (2010). https://doi. org/10.1016/j.jcis.2010.01.035
- Z. Anwar, A. Kausar, I. Rafique, B. Muhammad, Advances in epoxy/graphene nanoplatelet composite with enhanced physical properties: a review. Polym. Plast. Technol. Eng. 55(6), 643–662 (2016). https://doi.org/10.1080/03602559. 2015.1098695
- J.H. Du, H.M. Cheng, The fabrication, properties, and uses of graphene/polymer composites. Macromol. Chem. Phys. 213(10–11), 1060–1077 (2012). https://doi.org/10.1002/ macp.201200029
- X. Zeng, J. Yang, W. Yuan, Preparation of a poly(methyl methacrylate)-reduced graphene oxide composite with enhanced properties by a solution blending method. Eur. Polym. J. 48(10), 1674–1682 (2012). https://doi.org/10.1016/j.eurpolymj.2012.07.011
- J.R. Potts, D.R. Dreyer, C.W. Bielawski, R.S. Ruoff, Graphene-based polymer nanocomposites. Polymer 52(1), 5–25 (2011). https://doi.org/10.1016/j.polymer.2010.11.042
- 20. M.T. Pettes, H. Ji, R.S. Ruoff, L. Shi, Thermal transport in three-dimensional foam architectures of few-layer graphene and ultrathin graphite. Nano Lett. **12**(6), 2959–2964 (2012). https://doi.org/10.1021/nl300662q
- 21. Q.Q. Zhang, X. Xu, H. Li, G.P. Xiong, H. Hu et al., Mechanically robust honeycomb graphene aerogel multifunctional polymer composites. Carbon **93**, 659–670 (2015). https://doi.org/10.1016/j.carbon.2015.05.102
- 22. H. Fang, S.L. Bai, C.P. Wang, "White graphene"-hexagonal boron nitride based polymeric composites and their application in thermal management. Compos. Commun. **2**, 19–24 (2016). https://doi.org/10.1016/j.coco.2016.10.002
- 23. X. Shen, Z.Y. Wang, Y. Wu, X. Liu, J.K. Kim, Effect of functionalization on thermal conductivities of graphene/epoxy composites. Carbon **108**, 412–422 (2016). https://doi.org/10.1016/j.carbon.2016.07.042
- 24. J. Gu, K. Ruan, Breaking through bottlenecks for thermally conductive polymer composites: a perspective for intrinsic thermal conductivity, interfacial thermal resistance and theoretics. Nano-Micro Lett. **13**, 110 (2021). https://doi.org/10. 1007/s40820-021-00640-4
- 25. J. Wang, P. Ren, F. Ren, G. Zhu, A. Sun et al., Preparation of highly thermally conductive epoxy composites via constructing a vertically aligned foam of cetyltrimethylammonium bromide-graphene@polydopamine-multi-walled carbon nanotubes. J. Mater. Sci. **56**(13), 7951–7965 (2021). https://doi.org/10.1007/s10853-021-05795-4
- Y. Zhang, Y.J. Heo, Y.R. Son, I. In, K.H. An et al., Recent advanced thermal interfacial materials: a review of conducting mechanisms and parameters of carbon materials. Carbon 142, 445–460 (2019). https://doi.org/10.1016/j.carbon.2018. 10.077

- 27. F. Kargar, Z. Barani, R. Salgado, B. Debnath, J.S. Lewis et al., Thermal percolation threshold and thermal properties of composites with high loading of graphene and boron nitride fillers. ACS Appl. Mater. Interfaces **10**(43), 37555–37565 (2018). https://doi.org/10.1021/acsami.8b16616
- Y.H. Zhao, Y.F. Zhang, S.L. Bai, High thermal conductivity of flexible polymer composites due to synergistic effect of multilayer graphene flakes and graphene foam. Compos. Part A Appl. Sci. Manuf. 85, 148–155 (2016). https://doi.org/10.1016/j.compositesa.2016.03.021
- N. Zhao, M. Yang, Q. Zhao, W. Gao, T. Xie et al., Super-stretchable nacre-mimetic graphene/poly(vinyl alcohol) composite film based on interfacial architectural engineering. ACS Nano 11(5), 4777–4784 (2017). https://doi.org/10.1021/acsnano.7b01089
- H.H. Pu, S.H. Rhim, C.J. Hirschmugl, M. Gajdardziska-Josifovska, M. Weinert et al., Anisotropic thermal conductivity of semiconducting graphene monoxide. Appl. Phys. Lett. 102(22), 5 (2013). https://doi.org/10.1063/1.4808448
- S. Ghosh, I. Calizo, D. Teweldebrhan, E.P. Pokatilov, D.L. Nika et al., Extremely high thermal conductivity of graphene: prospects for thermal management applications in nanoelectronic circuits. Appl. Phys. Lett. 92(15), 3 (2008). https://doi. org/10.1063/1.2907977
- S.K. Jaćimovski, M. Bukurov, J.P. Šetrajčić, D.I. Raković, Phonon thermal conductivity of graphene. Superlattices Microst. 88, 330–337 (2015). https://doi.org/10.1016/j.spmi. 2015.09.027
- L.B. Seo, Effect of phonon scattering by substitutional and structural defects on thermal conductivity of two-dimensional graphene. J. Phys. Condens. Matter 30(29), 295302 (2018). https://doi.org/10.1088/1361-648x/aacabe
- C.K. Chua, M. Pumera, Chemical reduction of graphene oxide: a synthetic chemistry viewpoint. Chem. Soc. Rev. 43(1), 291–312 (2014). https://doi.org/10.1039/c3cs60303b
- Y.S. Xie, S. Xu, Z.L. Xu, H.C. Wu, C. Deng et al., Interface-mediated extremely low thermal conductivity of graphene aerogel. Carbon 98, 381–390 (2016). https://doi.org/10.1016/j.carbon.2015.11.033
- K.R. Pyun, S.H. Ko, Graphene as a material for energy generation and control: recent progress in the control of graphene thermal conductivity by graphene defect engineering. Mater. Today Energy 12, 431–442 (2019). https:// doi.org/10.1016/j.mtener.2019.04.008
- 37. N. Burger, A. Laachachi, M. Ferriol, M. Lutz, V. Toniazzo et al., Review of thermal conductivity in composites: mechanisms, parameters and theory. Prog. Polym. Sci. 61, 1–28 (2016). https://doi.org/10.1016/j.progpolymsci.2016. 05.001
- L. Peng, Z. Xu, Z. Liu, Y. Guo, P. Li et al., Ultrahigh thermal conductive yet superflexible graphene films. Adv. Mater. 29(27), 1700589 (2017). https://doi.org/10.1002/adma.20170 0589
- 39. M.H. Jin, T.H. Kim, S.C. Lim, D.L. Duong, H.J. Shin et al., Facile physical route to highly crystalline graphene. Adv.





Funct. Mater. **21**(18), 3496–3501 (2011). https://doi.org/10. 1002/adfm.201101037

129

- X.H. Li, P. Liu, X. Li, F. An, P. Min et al., Vertically aligned, ultralight and highly compressive all-graphitized graphene aerogels for highly thermally conductive polymer composites. Carbon 140, 624–633 (2018). https://doi.org/10.1016/j. carbon.2018.09.016
- 41. F. An, X. Li, P. Min, P. Liu, Z. Jiang et al., Vertically aligned high-quality graphene foams for anisotropically conductive polymer composites with ultrahigh through-plane thermal conductivities. ACS Appl. Mater. Interfaces **10**(20), 17383–17392 (2018). https://doi.org/10.1021/acsami.8b04230
- 42. X. Huang, C. Zhi, Y. Lin, H. Bao, G. Wu et al., Thermal conductivity of graphene-based polymer nanocomposites. Mater. Sci. Eng. R Rep. **142**, 100577 (2020). https://doi.org/10.1016/j.mser.2020.100577
- 43. J. Oh, H. Yoo, J. Choi, J.Y. Kim, D.S. Lee et al., Significantly reduced thermal conductivity and enhanced thermoelectric properties of single- and bi-layer graphene nanomeshes with sub-10 nm neck-width. Nano Energy **35**, 26–35 (2017). https://doi.org/10.1016/j.nanoen.2017.03.019
- 44. R. Su, X. Zhang, Size effect of thermal conductivity in monolayer graphene. Appl. Therm. Eng. **144**, 488–494 (2018). https://doi.org/10.1016/j.applthermaleng.2018.08.062
- 45. J. Gao, Q. Yan, L. Lv, X. Tan, J. Ying et al., Lightweight thermal interface materials based on hierarchically structured graphene paper with superior through-plane thermal conductivity. Chem. Eng. J. **419**(1), 129609 (2021). https://doi.org/10.1016/j.cej.2021.129609
- K. Wang, M. Li, J. Zhang, H. Lu, Polyacrylonitrile coupled graphite oxide film with improved heat dissipation ability. Carbon 144, 249–258 (2019). https://doi.org/10.1016/j.carbon.2018.12.027
- S. Ghosh, W. Bao, D. Nika, L.S. Subrina, E. Pokatilov et al., Dimensional crossover of thermal transport in few-layer graphene. Nat. Mater. 9, 555–558 (2010). https://doi.org/10. 1038/nmat2753
- S. Chinkanjanarot, J.M. Tomasi, J.A. King, G.M. Odegard, Thermal conductivity of graphene nanoplatelet/cycloaliphatic epoxy composites: multiscale modeling. Carbon 140, 653– 663 (2018). https://doi.org/10.1016/j.carbon.2018.09.024
- Q. Yan, W. Dai, J. Gao, X. Tan, L. Lv et al., Ultrahigh-aspectratio boron nitride nanosheets leading to superhigh in-plane thermal conductivity of foldable heat spreader. ACS Nano 15(4), 6489–6498 (2021). https://doi.org/10.1021/acsnano. 0c09229
- H.S. Kim, H.S. Bae, J. Yu, S.Y. Kim, Thermal conductivity of polymer composites with the geometrical characteristics of graphene nanoplatelets. Sci. Rep. 6, 26825 (2016). https:// doi.org/10.1038/srep26825
- X. Shen, Z. Wang, Y. Wu, X. Liu, Y.B. He et al., Multilayer graphene enables higher efficiency in improving thermal conductivities of graphene/epoxy composites. Nano Lett. 16(6), 3585–3593 (2016). https://doi.org/10.1021/acs.nanolett.6b00722

- 52. Y. Liu, J.S. Huang, B. Yang, B.G. Sumpter, R. Qiao, Duality of the interfacial thermal conductance in graphene-based nanocomposites. Carbon **75**, 169–177 (2014). https://doi.org/10.1016/j.carbon.2014.03.050
- 53. F. Cai, Y. Luo, W. Yang, X. Ye, H. Zhang et al., Study on the thermal and dielectric properties of covalently modified GO/XNBR composites. Mater. Des. **198**(15), 109335 (2021). https://doi.org/10.1016/j.matdes.2020.109335
- S.H. Song, K.H. Park, B.H. Kim, Y.W. Choi, G.H. Jun et al., Enhanced thermal conductivity of epoxygraphene composites by using non-oxidized graphene flakes with non-covalent functionalization. Adv. Mater. 25(5), 732–737 (2013). https://doi.org/10.1002/adma.201202736
- B. Mu, M. Li, Fabrication and thermal properties of tetradecanol/graphene aerogel form-stable composite phase change materials. Sci. Rep. 8(1), 8878 (2018). https://doi.org/10. 1038/s41598-018-27038-4
- X. Li, L. Shao, N. Song, L. Shi, P. Ding, Enhanced thermal-conductive and anti-dripping properties of polyamide composites by 3D graphene structures at low filler content. Compos. Part A Appl. Sci. Manuf. 88, 305–314 (2016). https://doi.org/10.1016/j.compositesa.2016.06.007
- 57. Y. Shi, W. Ma, L. Wu, D. Hu, J. Mo et al., Magnetically aligning multilayer graphene to enhance thermal conductivity of silicone rubber composites. J. Appl. Polym. Sci. **136**(37), 47951 (2019). https://doi.org/10.1002/app.47951
- B. Li, S. Dong, X. Wu, C. Wang, X. Wang et al., Anisotropic thermal property of magnetically oriented carbon nanotube/ graphene polymer composites. Compos. Sci. Technol. 147, 52–61 (2017). https://doi.org/10.1016/j.compscitech.2017.05. 006
- H. Yan, R. Wang, Y. Li, W. Long, Thermal conductivity of magnetically aligned graphene-polymer composites with Fe₃O₄-decorated graphene nanosheets. J. Electron. Mater. 44(2), 658–666 (2015). https://doi.org/10.1007/s11664-014-3561-z
- 60. G. Lian, C.C. Tuan, L. Li, S. Jiao, Q. Wang et al., Vertically aligned and interconnected graphene networks for high thermal conductivity of epoxy composites with ultralow loading. Chem. Mater. **28**(17), 6096–6104 (2016). https://doi.org/10.1021/acs.chemmater.6b01595
- Z. Bo, H.R. Zhu, C.Y. Ying, H.C. Yang, S.H. Wu et al., Treeinspired radially aligned, bimodal graphene frameworks for highly efficient and isotropic thermal transport. Nanoscale 11(44), 21249–21258 (2019). https://doi.org/10.1039/c9nr0 7279a
- 62. X. Liang, F. Dai, Epoxy nanocomposites with reduced graphene oxide-constructed three-dimensional networks of single wall carbon nanotube for enhanced thermal management capability with low filler loading. ACS Appl. Mater. Interfaces 12(2), 3051–3058 (2020). https://doi.org/10.1021/acsami.9b20189
- K.M.F. Shahil, A.A. Balandin, Graphene-multilayer graphene nanocomposites as highly efficient thermal interface materials. Nano Lett. 12(2), 861–867 (2012). https://doi.org/10. 1021/nl203906r

Nano-Micro Lett. (2022) 14:129 Page 31 of 40 129

64. F. Yavari, H.R. Fard, K. Pashayi, M.A. Rafiee, A. Zamiri et al., Enhanced thermal conductivity in a nanostructured phase change composite due to low concentration graphene additives. J. Phys. Chem. C **115**(17), 8753–8758 (2011). https://doi.org/10.1021/jp200838s

- M. Shtein, R. Nadiv, M. Buzaglo, K. Kahil, O. Regev, Thermally conductive graphene-polymer composites: size, percolation, and synergy effects. Chem. Mater. 27(6), 2100–2106 (2015). https://doi.org/10.1021/cm504550e
- A. Li, C. Zhang, Y.F. Zhang, Graphene nanosheets-filled epoxy composites prepared by a fast dispersion method. J. Appl. Polym. Sci. 134(36), 45152 (2017). https://doi.org/10. 1002/app.45152
- 67. S. Chen, Q. Liu, L. Gorbatikh, D. Seveno, Does thermal percolation exist in graphene-reinforced polymer composites? A molecular dynamics answer. J. Phys. Chem. C 125(1), 1018–1028 (2021). https://doi.org/10.1021/acs.jpcc.0c09249
- 68. X. Wei, F. Xue, X.D. Qi, J.H. Yang, Z.W. Zhou et al., Photoand electro-responsive phase change materials based on highly anisotropic microcrystalline cellulose/graphene nanoplatelet structure. Appl. Energy 236, 70–80 (2019). https:// doi.org/10.1016/j.apenergy.2018.11.091
- 69. W. Ren, L. Cao, D. Zhang, Composite phase change material based on reduced graphene oxide/expanded graphite aerogel with improved thermal properties and shape-stability. Int. J. Energy Res. 44(1), 242–256 (2019). https://doi.org/10.1002/er.4900
- P. Liu, X. Li, P. Min, X. Chang, C. Shu et al., 3D lamellar-structured graphene aerogels for thermal interface composites with high through-plane thermal conductivity and fracture toughness. Nano-Micro Lett. 13, 22 (2021). https://doi.org/10.1007/s40820-020-00548-5
- G. Qi, J. Yang, R. Bao, D. Xia, M. Cao et al., Hierarchical graphene foam-based phase change materials with enhanced thermal conductivity and shape stability for efficient solarto-thermal energy conversion and storage. Nano Res. 10(3), 802–813 (2016). https://doi.org/10.1007/s12274-016-1333-1
- 72. G.Q. Tang, Z.G. Jiang, X.F. Li, H.B. Zhang, A. Dasari et al., Three dimensional graphene aerogels and their electrically conductive composites. Carbon 77, 592–599 (2014). https://doi.org/10.1016/j.carbon.2014.05.063
- Y.R. Li, J. Chen, L. Huang, C. Li, J.D. Hong et al., Highly compressible macroporous graphene monoliths via an improved hydrothermal process. Adv. Mater. 26(28), 4789–4793 (2014). https://doi.org/10.1002/adma.201400657
- Z.H. Tang, S.L. Shen, J. Zhuang, X. Wang, Noble-metal-promoted three-dimensional macroassembly of single-layered graphene oxide. Angew. Chem. Int. Ed. 49(27), 4603–4607 (2010), https://doi.org/10.1002/anie.201000270
- Z.H. Wu, C. Xu, C.Q. Ma, Z.B. Liu, H.M. Cheng et al., Synergistic effect of aligned graphene nanosheets in graphene foam for high-performance thermally conductive composites. Adv. Mater. 31(19), 8 (2019). https://doi.org/10.1002/adma. 201900199
- M.A. Worsley, S. Charnvanichborikarn, E. Montalvo, S.J. Shin, E.D. Tylski et al., Toward macroscale, isotropic carbons

- with graphene-sheet-like electrical and mechanical properties. Adv. Funct. Mater. **24**(27), 4259–4264 (2014). https://doi.org/10.1002/adfm.201400316
- J. Yang, X.F. Li, S. Han, Y.T. Zhang, P. Min et al., Air-dried, high-density graphene hybrid aerogels for phase change composites with exceptional thermal conductivity and shape stability. J. Mater. Chem. A 4(46), 18067–18074 (2016). https:// doi.org/10.1039/c6ta07869a
- Y. Zhang, L. Zhang, G. Zhang, H. Li, Naturally dried graphene-based nanocomposite aerogels with exceptional elasticity and high electrical conductivity. ACS Appl. Mater. Interfaces 10(25), 21565–21572 (2018). https://doi.org/10.1021/acsami.8b04689
- 79. Y. Tao, X. Xie, W. Lv, D.M. Tang, D. Kong et al., Towards ultrahigh volumetric capacitance: graphene derived highly dense but porous carbons for supercapacitors. Sci. Rep. 3, 2975 (2013). https://doi.org/10.1038/srep02975
- X.B. Wang, J.Q. Li, Y.J. Luo, Effect of drying methods on the structure and thermal decomposition behavior of ammonium perchlorate/graphene composites. Acta Phys. Chim. Sin. 29(10), 2079–2086 (2013). https://doi.org/10.3866/pku. Whxb201305021
- 81. J.P. Vareda, A. Lamy-Mendes, L. Duraes, A reconsideration on the definition of the term aerogel based on current drying trends. Micropor. Mesopor. Mater. **258**, 211–216 (2018). https://doi.org/10.1016/j.micromeso.2017.09.016
- C.W. Li, L. Qiu, B.Q. Zhang, D. Li, C.Y. Liu, Robust vacuum-/air-dried graphene aerogels and fast recoverable shape-memory hybrid foams. Adv. Mater. 28(7), 1510–1516 (2016). https://doi.org/10.1002/adma.201504317
- X. Xu, Q. Zhang, Y. Yu, W. Chen, H. Hu et al., Naturally dried graphene aerogels with superelasticity and tunable poisson's ratio. Adv. Mater. 28(41), 9223–9230 (2016). https:// doi.org/10.1002/adma.201603079
- 84. J. Yang, X.F. Li, S. Han, R.Z. Yang, P. Min et al., High-quality graphene aerogels for thermally conductive phase change composites with excellent shape stability. J. Mater. Chem. A 6(14), 5880–5886 (2018). https://doi.org/10.1039/c8ta00078f
- 85. A. Li, C. Zhang, Y.F. Zhang, Thermal conductivity of graphene-polymer composites: mechanisms, properties, and applications. Polymers **9**(9), 437 (2017). https://doi.org/10.3390/polym9090437
- T. Luo, J.R. Lloyd, Enhancement of thermal energy transport across graphene/graphite and polymer interfaces: a molecular dynamics study. Adv. Funct. Mater. 22(12), 2495–2502 (2012). https://doi.org/10.1002/adfm.201103048
- L. Zhang, H. Deng, Q. Fu, Recent progress on thermal conductive and electrical insulating polymer composites. Compos. Commun. 8, 74–82 (2018). https://doi.org/10.1016/j.coco.2017.11.004
- 88. S. Colonna, O. Monticelli, J. Gomez, C. Novara, G. Saracco et al., Effect of morphology and defectiveness of graphene-related materials on the electrical and thermal conductivity of their polymer nanocomposites. Polymer 102, 292–300 (2016). https://doi.org/10.1016/j.polymer.2016.09.032





89. Q.R. Yang, Z.L. Zhang, X.F. Gong, E.R. Yao, T. Liu et al., Thermal conductivity of graphene-polymer composites: implications for thermal management. Heat Mass Trans. **56**(6), 1931–1945 (2020). https://doi.org/10.1007/s00231-020-02821-0

- J. Chen, X. Chen, F. Meng, D. Li, X. Tian et al., Super-high thermal conductivity of polyamide-6/graphene-graphene oxide composites through in situ polymerization. High Perform. Polym. 29(5), 585–594 (2017). https://doi.org/10.1177/ 0954008316655861
- 91. H. Liu, Y. Liu, W.Q. Liu, J.L. Pan, S.Q. Huang et al., Preparation and properties of modified graphene oxide/polyurethane composites. Integr. Ferroelectr. **206**(1), 1–9 (2020). https://doi.org/10.1080/10584587.2020.1728617
- 92. Y. Liu, K. Wu, F. Luo, M. Lu, F. Xiao et al., Significantly enhanced thermal conductivity in polyvinyl alcohol composites enabled by dopamine modified graphene nanoplatelets. Compos. Part A Appl. Sci. Manuf. 117, 134–143 (2019). https://doi.org/10.1016/j.compositesa.2018.11.015
- 93. E.E. Tkalya, M. Ghislandi, G. With, C.E. Koning, The use of surfactants for dispersing carbon nanotubes and graphene to make conductive nanocomposites. Curr. Opin. Colloid Interface Sci. 17(4), 225–231 (2012). https://doi.org/10.1016/j.cocis.2012.03.001
- L. Guardia, M.J. Fernandez-Merino, J.I. Paredes, P. Solis-Fernandez, S. Villar-Rodil et al., High-throughput production of pristine graphene in an aqueous dispersion assisted by nonionic surfactants. Carbon 49(5), 1653–1662 (2011). https://doi.org/10.1016/j.carbon.2010.12.049
- C. Liu, C. Chen, H. Wang, M. Chen, D. Zhou et al., Syner-gistic effect of irregular shaped particles and graphene on the thermal conductivity of epoxy composites. Polym. Compos. 40(S2), E1294–E1300 (2018). https://doi.org/10.1002/pc. 24968
- J. Jiang, S. Yang, L. Li, S. Bai, High thermal conductivity polylactic acid composite for 3D printing: synergistic effect of graphene and alumina. Polym. Adv. Technol. 31(6), 1291–1299 (2020). https://doi.org/10.1002/pat.4858
- 97. J. Yu, H.K. Choi, H.S. Kim, S.Y. Kim, Synergistic effect of hybrid graphene nanoplatelet and multi-walled carbon nanotube fillers on the thermal conductivity of polymer composites and theoretical modeling of the synergistic effect. Compos. Part A Appl. Sci. Manuf. 88, 79–85 (2016). https://doi.org/10.1016/j.compositesa.2016.05.022
- 98. A. Dasari, Z.Z. Yu, Y.W. Mai, Electrically conductive and super-tough polyamide-based nanocomposites. Polymer **50**(16), 4112–4121 (2009). https://doi.org/10.1016/j.polymer.2009.06.026
- 99. J. Hu, H.B. Zhang, S. Hong, Z.G. Jiang, C.X. Gui et al., Simultaneous improvement in both electrical conductivity and toughness of polyamide 6 nanocomposites filled with elastomer and carbon black particles. Ind. Eng. Chem. Res. 53(6), 2270–2276 (2014). https://doi.org/10.1021/ie4035785
- 100. D. Yan, X.F. Li, H.L. Ma, X.Z. Tang, Z. Zhang et al., Effect of compounding sequence on localization of carbon nanotubes

- and electrical properties of ternary nanocomposites. Compos. Part A Appl. Sci. Manuf. **49**, 35–41 (2013). https://doi.org/10.1016/j.compositesa.2013.02.002
- 101. W.Y. Si, J.Y. Sun, X.X. He, Y. Huang, J. Zhuang et al., Enhancing thermal conductivity via conductive network conversion from high to low thermal dissipation in polydimethyl-siloxane composites. J. Mater. Chem. C 8(10), 3463–3475 (2020). https://doi.org/10.1039/c9tc06968b
- 102. J.R. Huang, N. Li, L.H. Xiao, H.Q. Liu, Y.G. Wang et al., Fabrication of a highly tough, strong, and stiff carbon nanotube/epoxy conductive composite with an ultralow percolation threshold via self-assembly. J. Mater. Chem. A 7(26), 15731–15740 (2019). https://doi.org/10.1039/c9ta04256c
- 103. O. Eksik, S.F. Bartolucci, T. Gupta, H. Fard, T. Borca-Tasciuc et al., A novel approach to enhance the thermal conductivity of epoxy nanocomposites using graphene core-shell additives. Carbon 101, 239–244 (2016). https://doi.org/10.1016/j.carbon.2016.01.095
- 104. X.Y. Qi, D. Yan, Z.G. Jiang, Y.K. Cao, Z.Z. Yu et al., Enhanced electrical conductivity in polystyrene nanocomposites at ultra-low graphene content. ACS Appl. Mater. Interfaces 3(8), 3130–3133 (2011). https://doi.org/10.1021/ am200628c
- 105. S. Salimian, A. Zadhoush, M. Naeimirad, R. Kotek, S. Ramakrishna, A review on aerogel: 3D nanoporous structured fillers in polymer-based nanocomposites. Polym. Compos. 39(10), 3383–3408 (2018). https://doi.org/10.1002/pc.24412
- 106. C. Li, G. Shi, Three-dimensional graphene architectures. Nanoscale 4(18), 5549–5563 (2012). https://doi.org/10.1039/c2nr31467c
- E. Barrios, D. Fox, Y.Y.L. Sip, R. Catarata, J.E. Calderon et al., Nanomaterials in advanced, high-performance aerogel composites: a review. Polymers 11(4), 41 (2019). https://doi.org/10.3390/polym11040726
- 108. P. Dai, Y. Jiao, H. Ma, X. Zeng, Y. Lu et al., Radiation synthesis of polysilane-modified graphene oxide for improving thermal conductivity and mechanical properties of silicone rubber. J. Appl. Polym. Sci. 136(29), 47776 (2019). https://doi.org/10.1002/app.47776
- 109. X. Huang, Y.X. Lin, G. Fang, Thermal properties of polyvinyl butyral/graphene composites as encapsulation materials for solar cells. Sol. Energy **161**, 187–193 (2018). https://doi.org/10.1016/j.solener.2017.12.051
- 110. F.E. Alam, W. Dai, M. Yang, S. Du, X. Li et al., In situ formation of a cellular graphene framework in thermoplastic composites leading to superior thermal conductivity. J. Mater. Chem. A (2017). https://doi.org/10.1039/c7ta00750g
- 111. Z.H. Tang, H.L. Kang, Z.L. Shen, B.C. Guo, L.Q. Zhang et al., Grafting of polyester onto graphene for electrically and thermally conductive composites. Macromolecules **45**(8), 3444–3451 (2012). https://doi.org/10.1021/ma300450t
- 112. H. Yuan, Y. Wang, T. Li, Y. Wang, P. Ma et al., Fabrication of thermally conductive and electrically insulating polymer composites with isotropic thermal conductivity by constructing a three-dimensional interconnected network. Nanoscale

Nano-Micro Lett. (2022) 14:129 Page 33 of 40 129

- 11(23), 11360–11368 (2019). https://doi.org/10.1039/c9nr0 2491c
- 113. E.C. Cho, J.H. Huang, C.P. Li, C.W. Chang-Jian, K.C. Lee et al., Graphene-based thermoplastic composites and their application for led thermal management. Carbon 10, 66–73 (2016). https://doi.org/10.1016/j.carbon.2016.01.097
- 114. Y. Liu, M. Lu, K. Wu, E. Jiao, L. Liang et al., Enhanced thermal conduction of functionalized graphene nanoflake/polydimethylsiloxane composites via thermoluminescence strategy. Compos. Sci. Technol. 213(8), 108940 (2021). https://doi.org/10.1016/j.compscitech.2021.108940
- 115. W. Dai, L. Lv, T. Ma, X. Wang, J. Ying et al., Multiscale structural modulation of anisotropic graphene framework for polymer composites achieving highly efficient thermal energy management. Adv. Sci. 8(7), 2003734 (2021). https://doi.org/ 10.1002/advs.202003734
- 116. J. Gong, Z. Liu, J. Yu, D. Dai, W. Dai et al., Graphene woven fabric-reinforced polyimide films with enhanced and anisotropic thermal conductivity. Compos. Part A Appl. Sci. Manuf. 87, 290–296 (2016). https://doi.org/10.1016/j.compo sitesa.2016.05.010
- 117. T. Yang, Z. Jiang, H. Han, X. Cai, Y. Liu et al., Welding dopamine modified graphene nanosheets onto graphene foam for high thermal conductive composites. Compos. Part B Eng. 205(15), 108509 (2021). https://doi.org/10.1016/j.compositesb.2020.108509
- 118. H. Liao, W. Chen, Y. Liu, Q. Wang, A phase change material encapsulated in a mechanically strong graphene aerogel with high thermal conductivity and excellent shape stability. Compos. Sci. Technol. 189(22), 108010 (2020). https://doi.org/10.1016/j.compscitech.2020.108010
- 119. R. Wang, L.X. Wu, D.X. Zhuo, J.H. Zhang, Y.D. Zheng, Fabrication of polyamide 6 nanocomposite with improved thermal conductivity and mechanical properties via incorporation of low graphene content. Ind. Eng. Chem. Res. 57(32), 10967–10976 (2018). https://doi.org/10.1021/acs.iecr.8b01070
- 120. Y. Li, W. Wei, Y. Wang, N. Kadhim, Y. Mei et al., Construction of highly aligned graphene-based aerogels and their epoxy composites towards high thermal conductivity. J. Mater. Chem. C 7(38), 11783–11789 (2019). https://doi.org/10.1039/c9tc02937k
- 121. Z. Liu, Y. Chen, Y. Li, W. Dai, Q. Yan et al., Graphene foam-embedded epoxy composites with significant thermal conductivity enhancement. Nanoscale 11(38), 17600–17606 (2019). https://doi.org/10.1039/c9nr03968f
- 122. Y.J. Zhong, M. Zhou, F.Q. Huang, T.Q. Lin, D.Y. Wan, Effect of graphene aerogel on thermal behavior of phase change materials for thermal management. Sol. Energy Mater. Sol. Cells 113, 195–200 (2013). https://doi.org/10. 1016/j.solmat.2013.01.046
- 123. Y.X. Xu, K.X. Sheng, C. Li, G.Q. Shi, Self-assembled graphene hydrogel via a one-step hydrothermal process. ACS Nano 4(7), 4324–4330 (2010). https://doi.org/10.1021/nn101187z

- 124. H. Hu, Z. Zhao, W. Wan, Y. Gogotsi, J. Qiu, Ultralight and highly compressible graphene aerogels. Adv. Mater. **25**(15), 2219–2223 (2013). https://doi.org/10.1002/adma. 201204530
- 125. Y. Gong, S. Yang, Z. Liu, L. Ma, R. Vajtai et al., Graphenenetwork-backboned architectures for high-performance lithium storage. Adv. Mater. 25(29), 3979–3984 (2013). https:// doi.org/10.1002/adma.201301051
- 126. H.P. Cong, X.C. Ren, P. Wang, S.H. Yu, Macroscopic multifunctional graphene-based hydrogels and aerogels by a metal ion induced self-assembly process. ACS Nano **6**(3), 2693–2703 (2012). https://doi.org/10.1021/nn300082k
- 127. J. Liu, Y. Liu, H.B. Zhang, Y. Dai, Z. Liu et al., Superelastic and multifunctional graphene based aerogels by interfacial reinforcement with graphitized carbon at high temperatures. Carbon 132, 95–103 (2018). https://doi.org/10.1016/j.carbon. 2018.02.026
- 128. Y.Q. Sun, Q. Wu, G.Q. Shi, Supercapacitors based on self-assembled graphene organogel. Phys. Chem. Chem. Phys. 13(38), 17249–17254 (2011). https://doi.org/10.1039/c1cp2 2409c
- 129. Y.L. He, J.H. Li, L.F. Li, J.B. Chen, J.Y. Li, The synergy reduction and self-assembly of graphene oxide via gammaray irradiation in an ethanediamine aqueous solution. Nucl. Sci. Tech. 27(3), 8 (2016). https://doi.org/10.1007/s41365-016-0068-8
- 130. L. Zhang, P. He, K. Song, J. Zhang, B. Zhang et al., Three-dimensional graphene hybrid SiO₂ hierarchical dual-network aerogel with low thermal conductivity and high elasticity. Coatings 10(5), 455 (2020). https://doi.org/10.3390/coatings10050455
- 131. S.Y. Dong, L.J. Xia, T. Guo, F.Y. Zhang, L.F. Cui et al., Controlled synthesis of flexible graphene aerogels macroscopic monolith as versatile agents for wastewater treatment. Appl. Surf. Sci. 445(1), 30–38 (2018). https://doi.org/10.1016/j.apsusc.2018.03.132
- 132. K.X. Sheng, Y.X. Xu, C. Li, G.Q. Shi, High-performance self-assembled graphene hydrogels prepared by chemical reduction of graphene oxide. New Carbon Mater. **26**(1), 9–15 (2011). https://doi.org/10.1016/s1872-5805(11)60062-0
- 133. W.C. Wan, F. Zhang, S. Yu, R.Y. Zhang, Y. Zhou, Hydrothermal formation of graphene aerogel for oil sorption: the role of reducing agent, reaction time and temperature. New J. Chem. **40**(4), 3040–3046 (2016). https://doi.org/10.1039/c5nj03086b
- 134. S. Yan, G.Z. Zhang, F.B. Li, L. Zhang, S.T. Wang et al., Large-area superelastic graphene aerogels based on a roomtemperature reduction self-assembly strategy for sensing and particulate matter (PM_{2.5} and PM₁₀) capture. Nanoscale 11(21), 10372–10380 (2019). https://doi.org/10.1039/c9nr0 2071c
- 135. C.M. Zhang, Y.J. Chen, H. Li, H.Z. Liu, Facile fabrication of polyurethane/epoxy IPNs filled graphene aerogel with improved damping, thermal and mechanical properties. RSC Adv. 8(48), 27390–27399 (2018). https://doi.org/10.1039/c8ra04718a





136. Y.X. Xu, G.Q. Shi, X.F. Duan, Self-assembled three-dimensional graphene macrostructures: synthesis and applications in supercapacitors. Acc. Chem. Res. **48**(6), 1666–1675 (2015). https://doi.org/10.1021/acs.accounts.5b00117

- 137. X.T. Zhang, Z.Y. Sui, B. Xu, S.F. Yue, Y.J. Luo et al., Mechanically strong and highly conductive graphene aerogel and its use as electrodes for electrochemical power sources. J. Mater. Chem. 21(18), 6494–6497 (2011). https://doi.org/ 10.1039/c1jm10239g
- 138. Y.P. Xia, W.W. Cui, H.Z. Zhang, F. Xu, L.X. Sun et al., Synthesis of three-dimensional graphene aerogel encapsulated n-octadecane for enhancing phase-change behavior and thermal conductivity. J. Mater. Chem. A **5**(29), 15191–15199 (2017). https://doi.org/10.1039/c7ta03432f
- 139. W.Y. Zhang, Q.Q. Kong, Z.C. Tao, J.C. Wei, L.J. Xie et al., 3D thermally cross-linked graphene aerogel-enhanced silicone rubber elastomer as thermal interface material. Adv. Mater. Interfaces 6(12), 8 (2019). https://doi.org/10.1002/ admi.201900147
- 140. Z.P. Chen, W.C. Ren, L.B. Gao, B.L. Liu, S.F. Pei et al., Three-dimensional flexible and conductive interconnected graphene networks grown by chemical vapour deposition. Nat. Mater. 10(6), 424–428 (2011). https://doi.org/10.1038/ nmat3001
- 141. X.C. Dong, X.W. Wang, L.H. Wang, H. Song, H. Zhang et al., 3D graphene foam as a monolithic and macroporous carbon electrode for electrochemical sensing. ACS Appl. Mater. Interfaces 4(6), 3129–3133 (2012). https://doi.org/10.1021/ am300459m
- 142. W. Li, S. Gao, L. Wu, S.Q. Qiu, Y.F. Guo et al., High-density three-dimension graphene macroscopic objects for high-capacity removal of heavy metal ions. Sci. Rep. 3, 2125 (2013). https://doi.org/10.1038/srep02125
- 143. H. Ji, D.P. Sellan, M.T. Pettes, X. Kong, J. Ji et al., Enhanced thermal conductivity of phase change materials with ultrathin-graphite foams for thermal energy storage. Energy Environ. Sci. 7(3), 1185–1192 (2014). https://doi.org/10.1039/c3ee42573h
- 144. X.H. Cao, Y.M. Shi, W.H. Shi, G. Lu, X. Huang et al., Preparation of novel 3D graphene networks for supercapacitor applications. Small 7(22), 3163–3168 (2011). https://doi.org/10.1002/smll.201100990
- 145. X. Xie, G.H. Yu, N. Liu, Z.N. Bao, C.S. Criddle et al., Graphene-sponges as high-performance low-cost anodes for microbial fuel cells. Energy Environ. Sci. 5(5), 6862–6866 (2012). https://doi.org/10.1039/c2ee03583a
- 146. D.D. Nguyen, N.H. Tai, S.B. Lee, W.S. Kuo, Superhydrophobic and superoleophilic properties of graphene-based sponges fabricated using a facile dip coating method. Energy Environ. Sci. 5(7), 7908–7912 (2012). https://doi.org/10.1039/c2ee21848h
- 147. F. Zhang, Y. Feng, W. Feng, Three-dimensional interconnected networks for thermally conductive polymer composites: design, preparation, properties, and mechanisms. Mater. Sci. Eng. R Rep. 142, 100580 (2020). https://doi.org/10.1016/j.mser.2020.100580

- 148. J. Yang, G.Q. Qi, R.Y. Bao, K. Yi, M. Li et al., Hybridizing graphene aerogel into three-dimensional graphene foam for high-performance composite phase change materials. Energy Storage Mater. 13, 88–95 (2018). https://doi.org/10.1016/j.ensm.2017.12.028
- 149. F. Xue, Y. Lu, X.D. Qi, J.H. Yang, Y. Wang, Melamine foam-templated graphene nanoplatelet framework toward phase change materials with multiple energy conversion abilities. Chem. Eng. J. **365**, 20–29 (2019). https://doi.org/10.1016/j.cej.2019.02.023
- 150. C. Wu, X. Huang, G. Wang, L. Lv, G. Chen et al., Correction: highly conductive nanocomposites with three-dimensional, compactly interconnected graphene networks via a self-assembly process. Adv. Funct. Mater. 23(4), 403–403 (2013). https://doi.org/10.1002/adfm.201390000
- 151. B.G. Choi, M. Yang, W.H. Hong, J.W. Choi, Y.S. Huh, 3D macroporous graphene frameworks for supercapacitors with high energy and power densities. ACS Nano 6(5), 4020–4028 (2012). https://doi.org/10.1021/nn3003345
- 152. H. Fang, S.L. Bai, C.P. Wong, Microstructure engineering of graphene towards highly thermal conductive composites. Compos. Part A Appl. Sci. Manuf. **112**, 216–238 (2018). https://doi.org/10.1016/j.compositesa.2018.06.010
- 153. C. Zhu, T.Y. Liu, F. Qian, W. Chen, S. Chandrasekaran et al., 3D printed functional nanomaterials for electrochemical energy storage. Nano Today **15**, 107–120 (2017). https://doi.org/10.1016/j.nantod.2017.06.007
- 154. E. Garcia-Tunon, S. Barg, J. Franco, R. Bell, S. Eslava et al., Printing in three dimensions with graphene. Adv. Mater. 27(10), 1688–1693 (2015). https://doi.org/10.1002/adma.201405046
- 155. Y.G. Yao, K.K. Fu, C.Y. Yan, J.Q. Dai, Y.N. Chen et al., Three-dimensional printable high-temperature and high-rate heaters. ACS Nano **10**(5), 5272–5279 (2016). https://doi.org/10.1021/acsnano.6b01059
- 156. S. Dul, L. Fambri, A. Pegoretti, Fused deposition modelling with ABS-graphene nanocomposites. Compos. Part A Appl. Sci. Manuf. **85**, 181–191 (2016). https://doi.org/10.1016/j.compositesa.2016.03.013
- 157. N. Nguyen, J.G. Park, S.L. Zhang, R. Liang, Recent advances on 3D printing technique for thermal-related applications. Adv. Eng. Mater. (2018). https://doi.org/10. 1002/adem.201700876
- 158. J. Ma, P. Wang, L. Dong, Y. Ruan, H. Lu, Highly conductive, mechanically strong graphene monolith assembled by three-dimensional printing of large graphene oxide. J. Colloid Interface Sci. **534**, 12–19 (2019). https://doi.org/10.1016/j.jcis.2018.08.096
- 159. Q.Q. Zhang, F. Zhang, X. Xu, C. Zhou, D. Lin, Three-dimensional printing hollow polymer template-mediated graphene lattices with tailorable architectures and multifunctional properties. ACS Nano 12(2), 1096–1106 (2018). https://doi.org/10.1021/acsnano.7b06095
- 160. C. Zhu, T. Liu, F. Qian, T.Y.J. Han, E.B. Duoss et al., Supercapacitors based on three-dimensional hierarchical graphene aerogels with periodic macropores. Nano Lett.

Nano-Micro Lett. (2022) 14:129 Page 35 of 40 129

- **16**(6), 3448–3456 (2016). https://doi.org/10.1021/acs.nanol ett.5b04965
- J.J. Moyano, J. Mosa, M. Aparicio, D. Perez-Coll, M. Belmonte et al., Strong and light cellular silicon carbonitride-reduced graphene oxide material with enhanced electrical conductivity and capacitive response. Addit. Manuf. 30, 100849 (2019). https://doi.org/10.1016/j.addma.2019.100849
- 162. J.H. Huang, B.N. Zhang, P. Valdiserri, X. Huang, G.Q. Yin et al., Thermal flow self-assembled anisotropic chemically derived graphene aerogels and their thermal conductivity enhancement. Nanomaterials 9(9), 15 (2019). https://doi.org/ 10.3390/nano9091226
- 163. N. Burger, A. Laachachi, B. Mortazavi, M. Ferriol, M. Lutz et al., Alignments and network of graphite fillers to improve thermal conductivity of epoxy-based composites. Int. J. Heat Mass Transf. 89, 505–513 (2015). https://doi.org/10.1016/j. ijheatmasstransfer.2015.05.065
- 164. X.J. Tian, M.E. Itkis, E.B. Bekyarova, R.C. Haddon, Anisotropic thermal and electrical properties of thin thermal interface layers of graphite nanoplatelet-based composites. Sci. Rep. 3(1), 6 (2013). https://doi.org/10.1038/srep01710
- 165. W.F. Zhao, J. Kong, H. Liu, Q. Zhuang, J.W. Gu et al., Ultra-high thermally conductive and rapid heat responsive poly(benzobisoxazole) nanocomposites with self-aligned graphene. Nanoscale 8(48), 19984–19993 (2016). https:// doi.org/10.1039/c6nr06622d
- 166. J.D. Renteria, S. Ramirez, H. Malekpour, B. Alonso, A. Centeno et al., Strongly anisotropic thermal conductivity of free-standing reduced graphene oxide films annealed at high temperature. Adv. Funct. Mater. 25(29), 4664–4672 (2015). https://doi.org/10.1002/adfm.201501429
- F. Conrado, M. Pavese, A continuous 3D-graphene network to overcome threshold issues and contact resistance in thermally conductive graphene nanocomposites. J. Nanomater. 2017, 1–11 (2017). https://doi.org/10.1155/2017/8974174
- 168. K. Wu, D. Liu, C. Lei, S. Xue, Q. Fu, Is filler orientation always good for thermal management performance: a visualized study from experimental results to simulative analysis. Chem. Eng. J. 394(15), 124929 (2020). https://doi.org/10.1016/j.cej.2020.124929
- 169. Z. Xu, Y. Zhang, P.G. Li, C. Gao, Strong, conductive, light-weight, neat graphene aerogel fibers with aligned pores. ACS Nano 6(8), 7103–7113 (2012). https://doi.org/10.1021/nn3021772
- 170. L. Onsager, The effects of shape on the interaction of colloidal particles. Ann. New York Acad. Sci. **51**(4), 627–639 (1949). https://doi.org/10.1111/j.1749-6632.1949.tb272 96.x
- 171. R. Narayan, J.E. Kim, J.Y. Kim, K.E. Lee, S.O. Kim, Graphene oxide liquid crystals: discovery, evolution and applications. Adv. Mater. 28(16), 3045–3068 (2016). https://doi.org/10.1002/adma.201505122
- 172. F. Guo, F. Kim, T.H. Han, V.B. Shenoy, J.X. Huang et al., Hydration-responsive folding and unfolding in graphene oxide liquid crystal phases. ACS Nano 5(10), 8019–8025 (2011). https://doi.org/10.1021/nn2025644

- 173. Z. Xu, C. Gao, Aqueous liquid crystals of graphene oxide. ACS Nano 5(4), 2908–2915 (2011). https://doi.org/10.1021/nn200069w
- 174. Z. Xu, C. Gao, Graphene chiral liquid crystals and macroscopic assembled fibres. Nat. Commun. 2, 571 (2011). https://doi.org/10.1038/ncomms1583
- 175. B.W. Yao, J. Chen, L. Huang, Q.Q. Zhou, G.Q. Shi, Base-induced liquid crystals of graphene oxide for preparing elastic graphene foams with long-range ordered microstructures. Adv. Mater. 28(8), 1623–1629 (2016). https://doi.org/10.1002/adma.201504594
- 176. Z. Wang, X. Shen, M.A. Garakani, X. Lin, Y. Wu et al., Graphene aerogel/epoxy composites with exceptional anisotropic structure and properties. ACS Appl. Mater. Interfaces 7(9), 5538–5549 (2015). https://doi.org/10.1021/acsami.5b00146
- 177. X.W. Yang, L. Qiu, C. Cheng, Y.Z. Wu, Z.F. Ma et al., Ordered gelation of chemically converted graphene for next-generation electroconductive hydrogel films. Angew. Chem. Int. Ed. **50**(32), 7325–7328 (2011). https://doi.org/10.1002/anie.201100723
- 178. K.W. Putz, O.C. Compton, C. Segar, Z. An, S.T. Nguyen et al., Evolution of order during vacuum-assisted self-assembly of graphene oxide paper and associated polymer nanocomposites. ACS Nano 5(8), 6601–6609 (2011). https://doi.org/10.1021/nn202040c
- 179. L. Kou, Z. Liu, T.Q. Huang, B.N. Zheng, Z.Y. Tian et al., Wet-spun, porous, orientational graphene hydrogel films for high-performance supercapacitor electrodes. Nanoscale 7(9), 4080–4087 (2015). https://doi.org/10.1039/c4nr07038k
- 180. G. Li, X. Zhang, J. Wang, J. Fang, From anisotropic graphene aerogels to electron- and photo-driven phase change composites. J. Mater. Chem. A 4(43), 17042–17049 (2016). https://doi.org/10.1039/c6ta07587h
- 181. G. Li, D. Dong, G. Hong, L. Yan, X. Zhang et al., High-efficiency cryo-thermocells assembled with anisotropic holey graphene aerogel electrodes and a eutectic redox electrolyte. Adv. Mater. (2019). https://doi.org/10.1002/adma.201901403
- 182. K. Huang, J. Yang, S. Dong, Q. Feng, X. Zhang et al., Anisotropy of graphene scaffolds assembled by three-dimensional printing. Carbon 130, 1–10 (2018). https://doi.org/10.1016/j.carbon.2017.12.120
- 183. Y.C. Jia, H. He, Y. Geng, B. Huang, X.D. Peng, High through-plane thermal conductivity of polymer based product with vertical alignment of graphite flakes achieved via 3D printing. Compos. Sci. Technol. **145**, 55–61 (2017). https://doi.org/10.1016/j.compscitech.2017.03.035
- 184. J. Huang, Z. Li, X. Wu, J. Wang, S. Yang, Poly(vinyl alcohol)-mediated graphene aerogels with tailorable architectures and advanced properties for anisotropic sensing. J. Phys. Chem. C 123(6), 3781–3789 (2019). https://doi.org/10.1021/acs.jpcc.8b11327
- 185. J. Huang, X. Huang, M. He, B. Zhang, G. Feng et al., Control of graphene aerogel self-assembly in strongly acidic solution via solution polarity tuning. RSC Adv. 9(37), 21155–21163 (2019). https://doi.org/10.1039/c9ra02658d





186. E. Garcia-Bordeje, S. Victor-Roman, O. Sanahuja-Parejo, A.M. Benito, W.K. Maser, Control of the microstructure and surface chemistry of graphene aerogels via pH and time manipulation by a hydrothermal method. Nanoscale **10**(7), 3526–3539 (2018). https://doi.org/10.1039/c7nr08732b

- 187. H. Zhang, A.I. Cooper, Aligned porous structures by directional freezing. Adv. Mater. 19(11), 1529–1533 (2007). https://doi.org/10.1002/adma.200700154
- 188. Z. Yu, T. Dai, S. Yuan, H. Zou, P. Liu, Electromagnetic interference shielding performance of anisotropic polyimide/ graphene composite aerogels. ACS Appl. Mater. Interfaces 12(27), 30990–31001 (2020). https://doi.org/10.1021/acsami. 0c07122
- 189. T. Liu, M.L. Huang, X.F. Li, C.J. Wang, C.X. Gui et al., Highly compressible anisotropic graphene aerogels fabricated by directional freezing for efficient absorption of organic liquids. Carbon 100, 456–464 (2016). https://doi.org/10.1016/j. carbon.2016.01.038
- 190. X.H. Li, X.F. Li, K.N. Liao, P. Min, T. Lium et al., Thermally annealed anisotropic graphene aerogels and their electrically conductive epoxy composites with excellent electromagnetic interference shielding efficiencies. ACS Appl. Mater. Interfaces 8(48), 33230–33239 (2016). https://doi.org/10.1021/acsami.6b12295
- F. Zhao, L. Wang, Y. Zhao, L. Qu, L. Dai, Graphene oxide nanoribbon assembly toward moisturepowered information storage. Adv. Mater. 29(3), 1604972 (2017). https://doi.org/ 10.1002/adma.201604972
- 192. P. Zhang, J. Li, L. Lv, Y. Zhao, L. Qu, Vertically aligned graphene sheets membrane for highly efficient solar thermal generation of clean water. ACS Nano 11(5), 5087–5093 (2017). https://doi.org/10.1021/acsnano.7b01965
- L. Qiu, J.Z. Liu, S.L.Y. Chang, Y.Z. Wu, D. Li, Biomimetic superelastic graphene-based cellular monoliths. Nat. Commun. 3, 1241 (2012). https://doi.org/10.1038/ncomms2251
- 194. J. Kim, N.M. Han, J. Kim, J. Lee, J.K. Kim et al., Highly conductive and fracture-resistant epoxy composite based on non-oxidized graphene flake aerogel. ACS Appl. Mater. Interfaces 10(43), 37507–37516 (2018). https://doi.org/10.1021/acsami.8b13415
- 195. L.J. Zhou, S.C. Zhai, Y.M. Chen, Z.Y. Xu, Anisotropic cellulose nanofibers/polyvinyl alcohol/graphene aerogels fabricated by directional freeze-drying as effective oil adsorbents. Polymers 11(4), 15 (2019). https://doi.org/10.3390/polym11040712
- 196. H.L. Gao, Y.B. Zhu, L.B. Mao, F.C. Wang, X.S. Luo et al., Super-elastic and fatigue resistant carbon material with lamellar multi-arch microstructure. Nat. Commun. 7, 12920 (2016). https://doi.org/10.1038/ncomms12920
- 197. C.J. Huang, J.S. Peng, Y.R. Cheng, Q. Zhao, Y. Du et al., Ultratough nacre-inspired epoxy-graphene composites with shape memory properties. J. Mater. Chem. A **7**(6), 2787–2794 (2019). https://doi.org/10.1039/c8ta10725d
- 198. W.W. Gao, N.F. Zhao, T. Yu, J.B. Xi, A.R. Mao et al., High-efficiency electromagnetic interference shielding realized in nacre-mimetic graphene/polymer composite with

- extremely low graphene loading. Carbon **157**, 570–577 (2020). https://doi.org/10.1016/j.carbon.2019.10.051
- 199. H. Bai, Y. Chen, B. Delattre, A.P. Tomsia, R.O. Ritchie, Bioinspired large-scale aligned porous materials assembled with dual temperature gradients. Sci. Adv. (2015). https:// doi.org/10.1126/sciadv.1500849
- 200. C. Wang, X. Chen, B. Wang, M. Huang, B. Wang et al., Freeze-casting produces a graphene oxide aerogel with a radial and centrosymmetric structure. ACS Nano 12(6), 5816–5825 (2018). https://doi.org/10.1021/acsnano.8b017 47
- 201. Q. Zhang, F. Zhang, S.P. Medarametla, H. Li, C. Zhou et al., 3D printing of graphene aerogels. Small **12**(13), 1702–1708 (2016). https://doi.org/10.1002/smll.201503524
- 202. J. Kuang, L.Q. Liu, Y. Gao, D. Zhou, Z. Chen et al., A hierarchically structured graphene foam and its potential as a large-scale strain-gauge sensor. Nanoscale **5**(24), 12171–12177 (2013). https://doi.org/10.1039/c3nr03379a
- M. Li, W. Tao, S. Lu, C. Zhao, Porous 3-D scaffolds from regenerated antheraea pernyi silk fibroin. Polym. Adv. Technol. 19(3), 207–212 (2008). https://doi.org/10.1002/pat.998
- 204. J. Yang, L.S. Tang, R.Y. Bao, L. Bai, Z.Y. Liu et al., An ice-templated assembly strategy to construct graphene oxide/boron nitride hybrid porous scaffolds in phase change materials with enhanced thermal conductivity and shape stability for light-thermal-electric energy conversion. J. Mater. Chem. A 4(48), 18841–18851 (2016). https://doi.org/10.1039/c6ta08454k
- 205. W. Gao, N. Zhao, W. Yao, Z. Xu, H. Bai et al., Effect of flake size on the mechanical properties of graphene aerogels prepared by freeze casting. RSC Adv. **7**(53), 33600–33605 (2017). https://doi.org/10.1039/c7ra05557a
- 206. L.J. Zhou, Z.Y. Xu, Ultralight, highly compressible, hydrophobic and anisotropic lamellar carbon aerogels from graphene/polyvinyl alcohol/cellulose nanofiber aerogel as oil removing absorbents. J. Hazard. Mater. 388(15), 121804 (2020). https://doi.org/10.1016/j.jhazmat.2019.121804
- C. Huang, J. Peng, S. Wan, Y. Du, S. Dou et al., Ultra-tough inverse artificial nacre based on epoxy-graphene by freeze-casting. Angew. Chem. Int. Ed. 58(23), 7636–7640 (2019). https://doi.org/10.1002/anie.201902410
- 208. Y.X. Liu, N. Fang, B. Liu, L.N. Song, B.Y. Wen et al., Aligned porous chitosan/graphene oxide scaffold for bone tissue engineering. Mater. Lett. 233, 78–81 (2018). https:// doi.org/10.1016/j.matlet.2018.08.108
- 209. H.Y. Mi, X. Jing, A.L. Politowicz, E. Chen, H.X. Huang et al., Highly compressible ultra-light anisotropic cellulose/ graphene aerogel fabricated by bidirectional freeze drying for selective oil absorption. Carbon 132, 199–209 (2018). https:// doi.org/10.1016/j.carbon.2018.02.033
- 210. L. Wang, M. Fang, Y.J. Xia, J.X. Hou, X.R. Nan et al., Preparation and biological properties of silk fibroin/nanohydroxyapatite/graphene oxide scaffolds with an oriented channel-like structure. RSC Adv. 10(17), 10118–10128 (2020). https://doi.org/10.1039/c9ra09710d

Nano-Micro Lett. (2022) 14:129 Page 37 of 40 129

C. Shen, J.E. Calderon, E. Barrios, M. Soliman, A. Khater et al., Anisotropic electrical conductivity in polymer derived ceramics induced by graphene aerogels. J. Mater. Chem. C 5(45), 11708–11716 (2017). https://doi.org/10.1039/c7tc0 3846a

- 212. C. Li, J. Yu, S.L. Xue, Z. Cheng, G. Sun et al., Wood-inspired multi-channel tubular graphene network for high-performance lithium-sulfur batteries. Carbon **139**, 522–530 (2018). https://doi.org/10.1016/j.carbon.2018.07.023
- 213. Z.D. Liu, Y.P. Chen, W. Dai, Y.M. Wu, M.J. Wang et al., Anisotropic thermal conductive properties of cigarette filter-templated graphene/epoxy composites. RSC Adv. 8(2), 1065–1070 (2018). https://doi.org/10.1039/c7ra11574a
- 214. H.N. Huang, H. Bi, M. Zhou, F. Xu, T.Q. Lin et al., A three-dimensional elastic macroscopic graphene network for thermal management application. J. Mater. Chem. A 2(43), 18215–18218 (2014). https://doi.org/10.1039/c4ta03801k
- 215. H. Bi, I.W. Chen, T.Q. Lin, F.Q. Huang, A new tubular graphene form of a tetrahedrally connected cellular structure. Adv. Mater. 27(39), 5943–5949 (2015). https://doi.org/10.1002/adma.201502682
- 216. H. Bi, T. Lin, F. Xu, Y. Tang, Z. Liu et al., New graphene form of nanoporous monolith for excellent energy storage. Nano Lett. **16**(1), 349–354 (2016). https://doi.org/10.1021/acs.nanolett.5b03923
- 217. X. Shen, Z. Wang, Y. Wu, X. Liu, Y.B. He et al., A three-dimensional multilayer graphene web for polymer nanocomposites with exceptional transport properties and fracture resistance. Mater. Horiz. 5(2), 275–284 (2018). https://doi.org/10.1039/c7mh00984d
- 218. G.B. Xue, K. Liu, Q. Chen, P.H. Yang, J. Li et al., Robust and low-cost flame-treated wood for high-performance solar steam generation. ACS Appl. Mater. Interfaces **9**(17), 15052–15057 (2017). https://doi.org/10.1021/acsami.7b01992
- L. Chen, N. Song, L.Y. Shi, P. Ding, Anisotropic thermally conductive composite with wood-derived carbon scaffolds.
 Compos. Part A Appl. Sci. Manuf. 112, 18–24 (2018). https://doi.org/10.1016/j.compositesa.2018.05.023
- 220. C. Wan, Y. Jiao, S. Wei, X. Li, W. Tian et al., Scalable top-to-bottom design on low tortuosity of anisotropic carbon aerogels for fast and reusable passive capillary absorption and separation of organic leakages. ACS Appl. Mater. Interfaces 11(51), 47846–47857 (2019). https://doi.org/10.1021/acsami.9b13686
- 221. Y. Li, K.K. Fu, C. Chen, W. Luo, T. Gao et al., Enabling high-areal-capacity lithium-sulfur batteries: designing anisotropic and low-tortuosity porous architectures. ACS Nano 11(5), 4801–4807 (2017). https://doi.org/10.1021/acsnano.7b01172
- 222. Y. Yuan, X. Sun, M. Yang, F. Xu, Z. Lin et al., Stiff, thermally stable and highly anisotropic wood-derived carbon composite monoliths for electromagnetic interference shielding. ACS Appl. Mater. Interfaces 9(25), 21371–21381 (2017). https://doi.org/10.1021/acsami.7b04523
- 223. C. Wang, Y. Ding, Y. Yuan, X. He, S. Wu et al., Graphene aerogel composites derived from recycled cigarette filters for

- electromagnetic wave absorption. J. Mater. Chem. C **3**(45), 11893–11901 (2015). https://doi.org/10.1039/c5tc03127c
- 224. H.M. Fang, Y.H. Zhao, Y.F. Zhang, Y.J. Ren, S.L. Baio, Three-dimensional graphene foam-filled elastomer composites with high thermal and mechanical properties. ACS Appl. Mater. Interfaces 9(31), 26447–26459 (2017). https://doi.org/ 10.1021/acsami.7b07650
- 225. D. Han, Y.H. Zhao, Y.F. Zhang, S.L. Bai, Vertically and compactly rolled-up reduced graphene oxide film/epoxy composites: a two-stage reduction method for graphene-based thermal interfacial materials. RSC Adv. 5(114), 94426–94435 (2015). https://doi.org/10.1039/c5ra16780a
- 226. Y.F. Zhang, Y.J. Ren, H.C. Guo, S.L. Bai, Enhanced thermal properties of pdms composites containing vertically aligned graphene tubes. Appl. Therm. Eng. **150**, 840–848 (2019). https://doi.org/10.1016/j.applthermaleng.2019.01.029
- Y.F. Zhang, D. Han, Y.H. Zhao, S.L. Bai, High-performance thermal interface materials consisting of vertically aligned graphene film and polymer. Carbon 109, 552–557 (2016). https://doi.org/10.1016/j.carbon.2016.08.051
- 228. J. Yang, G.Q. Qi, Y. Liu, R.Y. Bao, Z.Y. Liu et al., Hybrid graphene aerogels/phase change material composites: thermal conductivity, shape-stabilization and light-to-thermal energy storage. Carbon **100**, 693–702 (2016). https://doi.org/10.1016/j.carbon.2016.01.063
- 229. F. An, X. Li, P. Min, H. Li, Z. Dai et al., Highly anisotropic graphene/boron nitride hybrid aerogels with long-range ordered architecture and moderate density for highly thermally conductive composites. Carbon **126**, 119–127 (2018). https://doi.org/10.1016/j.carbon.2017.10.011
- 230. J. Yang, L.S. Tang, L. Bai, R.Y. Bao, Z. Liu et al., Photodriven shape-stabilized phase change materials with optimized thermal conductivity by tailoring the microstructure of hierarchically ordered hybrid porous scaffolds. ACS Sustain. Chem. Eng. 6(5), 6761–6770 (2018). https://doi.org/10.1021/acssuschemeng.8b00565
- 231. Y. Guo, J. He, H. Wang, Z. Su, Q. Qu et al., Boron nitride-graphene sponge as skeleton filled with epoxy resin for enhancing thermal conductivity and electrical insulation. Polym. Compos. 40(2), 1600–1611 (2019). https://doi.org/10.1002/pc.25095
- 232. Q. Chen, X. Yan, L. Wu, Y. Xiao, S. Wang et al., Small-nanostructure-size-limited phonon transport within composite films made of single-wall carbon nanotubes and reduced graphene oxides. ACS Appl. Mater. Interfaces 13(4), 5435–5444 (2021). https://doi.org/10.1021/acsami. 0c20551
- 233. Z. Ali, X. Kong, M. Li, X. Hou, L. Li et al., Ultrahigh thermal conductivity of epoxy composites with hybrid carbon fiber and graphene filler. Fibers Polym. 23, 463–470 (2021). https://doi.org/10.1007/s12221-021-3164-2
- 234. X. Wei, X.Z. Jin, N. Zhang, X.D. Qi, J.H. Yang et al., Constructing cellulose nanocrystal/graphene nanoplatelet networks in phase change materials toward intelligent thermal management. Carbohydr. Polym. **253**(1), 117290 (2021). https://doi.org/10.1016/j.carbpol.2020.117290





235. X.T. Yang, S.G. Fan, Y. Li, Y.Q. Guo, Y.G. Li et al., Synchronously improved electromagnetic interference shielding and thermal conductivity for epoxy nanocomposites by constructing 3D copper nanowires/thermally annealed graphene aerogel framework. Compos. Part A Appl. Sci. Manuf. 128, 105670 (2020). https://doi.org/10.1016/j.compositesa.2019.105670

- 236. Z.G. Wang, Y.L. Yang, R.T. Lan, K. Dai, H.J. Duan et al., Significantly enhanced thermal conductivity and flame retardance by silicon carbide nanowires/graphene oxide hybrid network. Compos. Part A Appl. Sci. Manuf. 139, 106093 (2020). https://doi.org/10.1016/j.compositesa.2020.106093
- 237. G.Q. Qi, J. Yang, R.Y. Bao, Z.Y. Liu, W. Yang et al., Enhanced comprehensive performance of polyethylene glycol based phase change material with hybrid graphene nanomaterials for thermal energy storage. Carbon **88**, 196–205 (2015). https://doi.org/10.1016/j.carbon.2015.03.009
- 238. I. Jo, M.T. Pettes, J. Kim, K. Watanabe, T. Taniguchi et al., Thermal conductivity and phonon transport in suspended few-layer hexagonal boron nitride. Nano Lett. **13**(2), 550–554 (2013). https://doi.org/10.1021/nl304060g
- 239. Y.K. Kim, J.Y. Chung, J.G. Lee, Y.K. Baek, P.W. Shin, Synergistic effect of spherical Al₂O₃ particles and bn nanoplates on the thermal transport properties of polymer composites. Compos. Part A Appl. Sci. Manuf. 98, 184–191 (2017). https://doi.org/10.1016/j.compositesa.2017.03.030
- 240. J. Yang, L.S. Tang, R.Y. Bao, L. Bai, Z.Y. Liu et al., Largely enhanced thermal conductivity of poly (ethylene glycol)/boron nitride composite phase change materials for solar-thermal-electric energy conversion and storage with very low content of graphene nanoplatelets. Chem. Eng. J. 315, 481–490 (2017). https://doi.org/10.1016/j.cej.2017.01.045
- S. Vinod, C.S. Tiwary, P.A.D. Autreto, J. Taha-Tijerina, S. Ozden et al., Low-density three-dimensional foam using self-reinforced hybrid two-dimensional atomic layers. Nat. Commun. 5, 4541 (2014). https://doi.org/10.1038/ncomms5541
- 242. Y. Yao, J. Sun, X. Zeng, R. Sun, J.B. Xu et al., Construction of 3D skeleton for polymer composites achieving a high thermal conductivity. Small **14**(13), 1704044 (2018). https://doi.org/10.1002/smll.201704044
- 243. T. Huang, X. Zeng, Y. Yao, R. Sun, F. Meng et al., Boron nitride@graphene oxide hybrids for epoxy composites with enhanced thermal conductivity. RSC Adv. **6**(42), 35847–35854 (2016). https://doi.org/10.1039/c5ra27315c
- 244. T. Huang, X. Zeng, Y. Yao, R. Sun, F. Meng et al., A novel h-BN-RGO hybrids for epoxy resin composites achieving enhanced high thermal conductivity and energy density. RSC Adv. 7(38), 23355–23362 (2017). https://doi.org/10.1039/ c6ra28503a
- 245. L.B. Shao, L.Y. Shi, X.H. Li, N. Song, P. Ding, Synergistic effect of BN and graphene nanosheets in 3D framework on the enhancement of thermal conductive properties of polymeric composites. Compos. Sci. Technol. 135, 83–91 (2016). https://doi.org/10.1016/j.compscitech.2016.09.013
- 246. X.L. Cui, P. Ding, N. Zhuang, L.Y. Shi, N. Song et al., Thermal conductive and mechanical properties of polymeric

- composites based on solution-exfoliated boron nitride and graphene nanosheets: a morphology-promoted synergistic effect. ACS Appl. Mater. **7**(34), 19068–19075 (2015). https://doi.org/10.1021/acsami.5b04444
- 247. E. Pop, D. Mann, Q. Wang, K.E. Goodson, H.J. Dai, Thermal conductance of an individual single-wall carbon nanotube above room temperature. Nano Lett. **6**(1), 96–100 (2006). https://doi.org/10.1021/nl052145f
- 248. E.T. Thostenson, Z.F. Ren, T.W. Chou, Advances in the science and technology of carbon nanotubes and their composites: a review. Compos. Sci. Technol. **61**(13), 1899–1912 (2001). https://doi.org/10.1016/s0266-3538(01)00094-x
- 249. G.J. Chen, Y.P. Su, D.Y. Jiang, L.J. Pan, S. Li, An experimental and numerical investigation on a paraffin wax/graphene oxide/carbon nanotubes composite material for solar thermal storage applications. Appl. Energy 264(15), 114786 (2020). https://doi.org/10.1016/j.apenergy.2020.114786
- H. Sun, Z. Xu, C. Gao, Multifunctional, ultra-flyweight, synergistically assembled carbon aerogels. Adv. Mater. 25(18), 2554–2560 (2013). https://doi.org/10.1002/adma.201204576
- 251. Y.J. Xiao, W.Y. Wang, X.J. Chen, T. Lin, Y.T. Zhang et al., Hybrid network structure and thermal conductive properties in poly(vinylidene fluoride) composites based on carbon nanotubes and graphene nanoplatelets. Compos. Part A Appl. Sci. Manuf. 90, 614–625 (2016). https://doi.org/10.1016/j. compositesa.2016.08.029
- 252. X. Dong, Y. Ma, G. Zhu, Y. Huang, J. Wang et al., Synthesis of graphene-carbon nanotube hybrid foam and its use as a novel three-dimensional electrode for electrochemical sensing. J. Mater. Chem. **22**(33), 17044–17048 (2012). https://doi.org/10.1039/c2jm33286h
- 253. Y.P. Chen, X. Hou, R.Y. Kang, Y. Liang, L.C. Guo et al., Highly flexible biodegradable cellulose nanofiber/graphene heat-spreader films with improved mechanical properties and enhanced thermal conductivity. J. Mater. Chem. C 6(46), 12739–12745 (2018). https://doi.org/10.1039/c8tc04859b
- 254. A. Javadi, Q. Zheng, F. Payen, A. Javadi, Y. Altin et al., Polyvinyl alcohol-cellulose nanofibrils-graphene oxide hybrid organic aerogels. ACS Appl. Mater. Interfaces 5(13), 5969–5975 (2013). https://doi.org/10.1021/am400 171y
- 255. X. Du, M. Zhou, S. Deng, Z. Du, X. Cheng et al., Poly(ethylene glycol)-grafted nanofibrillated cellulose/graphene hybrid aerogels supported phase change composites with superior energy storage capacity and solar-thermal conversion efficiency. Cellulose 27(8), 4679–4690 (2020). https://doi.org/10.1007/s10570-020-03110-z
- 256. J. Yang, E. Zhang, X. Li, Y. Zhang, J. Qu et al., Cellulose/graphene aerogel supported phase change composites with high thermal conductivity and good shape stability for thermal energy storage. Carbon **98**, 50–57 (2016). https://doi.org/10.1016/j.carbon.2015.10.082
- 257. F. Xue, X.Z. Jin, W.Y. Wang, X.D. Qi, J.H. Yang et al., Melamine foam and cellulose nanofiber co-mediated assembly of graphene nanoplatelets to construct three-dimensional

Nano-Micro Lett. (2022) 14:129 Page 39 of 40 129

- networks towards advanced phase change materials. Nanoscale **12**, 4005–4017 (2020). https://doi.org/10.1039/c9nr10696k
- 258. H. Wu, S. Deng, Y. Shao, J. Yang, X. Qi et al., Multiresponsive shape-adaptable phase change materials with cellulose nanofiber/graphene nanoplatelet hybrid-coated melamine foam for light/electro-to-thermal energy storage and utilization. ACS Appl. Mater. Interfaces 11(50), 46851–46863 (2019). https://doi.org/10.1021/acsami.9b16612
- 259. S. Yang, Y. Ji, Y. Wu, J. Ma, Z. Zou et al., Air-dried graphene-based sponge for water/oil separation and strain sensing. Colloids Surf. A 555, 358–364 (2018). https://doi.org/10.1016/j.colsurfa.2018.07.018
- 260. C.Z. Liu, S.B. Ye, J.C. Feng, The preparation of compressible and fire-resistant sponge-supported reduced graphene oxide aerogel for electromagnetic interference shielding. Chem. Asian J. 11(18), 2586–2593 (2016). https://doi.org/10.1002/asia.201600905
- W.L. Liu, H.B. Jiang, Y. Ru, X.H. Zhang, J.L. Qiao, Conductive graphene-melamine sponge prepared via microwave irradiation. ACS Appl. Mater. Interfaces 10(29), 24776–24783 (2018). https://doi.org/10.1021/acsami.8b06070
- S. Li, Y. Li, X. Han, X. Zhao, Y. Zhao, High-efficiency enhancement on thermal and electrical properties of epoxy nanocomposites with core-shell carbon foam template-coated graphene. Compos. Part A Appl. Sci. Manuf. 120, 95–105 (2019). https://doi.org/10.1016/j.compositesa.2019.01.032
- 263. H.Y. Wu, S.T. Li, Y.W. Shao, X.Z. Jin, X.D. Qi et al., Melamine foam/reduced graphene oxide supported form-stable phase change materials with simultaneous shape memory property and light-to-thermal energy storage capability. Chem. Eng. J. 379(1), 122373 (2020). https://doi.org/10.1016/j.cej.2019.122373
- 264. F. Nazeer, Z. Ma, L. Gao, F. Wang, M.A. Khan et al., Thermal and mechanical properties of copper-graphite and copper-reduced graphene oxide composites. Compos. Part B Eng. 163, 77–85 (2019). https://doi.org/10.1016/j.compositesb.2018.11.004
- 265. J. Chen, X. Gao, Directional dependence of electrical and thermal properties in graphene-nanoplatelet-based composite materials. Results Phys. 15, 102608 (2019). https://doi.org/ 10.1016/j.rinp.2019.102608
- 266. J. Shen, P. Zhang, L.X. Song, J.P. Li, B.Q. Ji et al., Polyethylene glycol supported by phosphorylated polyvinyl alcohol/ graphene aerogel as a high thermal stability phase change material. Compos. Part B Eng. 179, 10 (2019). https://doi. org/10.1016/j.compositesb.2019.107545
- 267. P.F. Liu, F. An, X.Y. Lu, X.F. Li, P. Min et al., Highly thermally conductive phase change composites with excellent solar-thermal conversion efficiency and satisfactory shape stability on the basis of high-quality graphene-based aerogels. Compos. Sci. Technol. 201(5), 108492 (2021). https://doi.org/10.1016/j.compscitech.2020.108492
- 268. P. Min, J. Liu, X. Li, F. An, P. Liu et al., Thermally conductive phase change composites featuring anisotropic graphene aerogels for real-time and fast-charging solar-thermal energy

- conversion. Adv. Funct. Mater. **28**(51), 1805365 (2018). https://doi.org/10.1002/adfm.201805365
- 269. T. Du, Z. Xiong, L. Delgado, W. Liao, J. Peoples et al., Wide range continuously tunable and fast thermal switching based on compressible graphene composite foams. Nat. Commun. 12, 4915 (2021). https://doi.org/10.1038/ s41467-021-25083-8
- 270. C.P. Feng, L.B. Chen, G.L. Tian, L. Bai, R.Y. Bao et al., Robust polymer-based paper-like thermal interface materials with a through-plane thermal conductivity over 9 Wm⁻¹k⁻¹. Chem. Eng. J. **392**(15), 123784 (2020). https://doi.org/10.1016/j.cej.2019.123784
- 271. H. Hou, W. Dai, Q.W. Yan, L. Lv, F.E. Alam et al., Graphene size-dependent modulation of graphene frameworks contributing to the superior thermal conductivity of epoxy composites. J. Mater. Chem. A **6**(25), 12091–12097 (2018). https://doi.org/10.1039/c8ta03937b
- 272. J.N. Shi, M.D. Ger, Y.M. Liu, Y.C. Fan, N.T. Wen et al., Improving the thermal conductivity and shape-stabilization of phase change materials using nanographite additives. Carbon **51**, 365–372 (2013). https://doi.org/10.1016/j.carbon. 2012.08.068
- 273. S. Wu, T. Li, Z. Tong, J. Chao, T. Zhai et al., High-performance thermally conductive phase change composites by large-size oriented graphite sheets for scalable thermal energy harvesting. Adv. Mater. 31(49), 1905099 (2019). https://doi.org/10.1002/adma.201905099
- 274. J. Gu, D. Xia, L. Wang, W. Ao, Z. Qi, Low concentration graphene nanoplatelets for shape stabilization and thermal transfer reinforcement of mannitol: a phase change material for a medium-temperature thermal energy system. Mater. Res. Exp. 5(3), 035505 (2018). https://doi.org/10.1088/2053-1591/aaaf59
- 275. H. Gao, J. Wang, X. Chen, G. Wang, X. Huang et al., Nano-confinement effects on thermal properties of nanoporous shape-stabilized composite PCMs: a review. Nano Energy 53, 769–797 (2018). https://doi.org/10.1016/j.nanoen.2018.09.007
- 276. J. Ding, X. Wu, X. Shen, S. Cui, X. Chen, Form-stable phase change material embedded in three-dimensional reduced graphene aerogel with large latent heat for thermal energy management. Appl. Surf. Sci. **534**(30), 147612 (2020). https://doi.org/10.1016/j.apsusc.2020.147612
- 277. L. Cao, D. Zhang, Styrene-acrylic emulsion/graphene aerogel supported phase change composite with good thermal conductivity. Thermochim. Acta 680, 178351 (2019). https://doi.org/10.1016/j.tca.2019.178351
- 278. N. Kannan, D. Vakeesan, Solar energy for future world: a review. Renew. Sustain. Energy Rev. **62**, 1092–1105 (2016). https://doi.org/10.1016/j.rser.2016.05.022
- 279. N.S. Lewis, Toward cost-effective solar energy use. Science 315(5813), 798–801 (2007). https://doi.org/10.1126/scien ce.1137014
- 280. F. Xue, X.Z. Jin, X. Xie, X.D. Qi, J.H. Yang et al., Constructing reduced graphene oxide/boron nitride frameworks in melamine foam towards synthesizing phase change





materials applied in thermal management of microelectronic devices. Nanoscale **11**(40), 18691–18701 (2019). https://doi.org/10.1039/c9nr07273j

- 281. X. Zhang, G. Yang, L. Zong, M. Jiang, Z. Song et al., Tough, ultralight, and water-adhesive graphene/natural rubber latex hybrid aerogel with sandwichlike cell wall and biomimetic rose-petal-like surface. ACS Appl. Mater. Interfaces 12(1), 1378–1386 (2020). https://doi.org/10.1021/acsami.9b18948
- 282. R. Cao, D. Sun, L. Wang, Z. Yan, W. Liu et al., Enhancing solar-thermal-electric energy conversion based on m-PEGMA/GO synergistic phase change aerogels. J. Mater. Chem. A 8, 13207–13217 (2020). https://doi.org/10.1039/d0ta04712k
- D. Liu, C. Lei, K. Wu, Q. Fu, A multidirectionally thermoconductive phase change material enables high and durable electricity via real-environment solar-thermal-electric conversion. ACS Nano 14(11), 15738–15747 (2020). https://doi. org/10.1021/acsnano.0c06680
- 284. Y. Qin, Q. Peng, Y. Ding, Z. Lin, C. Wang et al., Lightweight, superelastic, and mechanically flexible graphene/polyimide nanocomposite foam for strain sensor application. ACS Nano **9**(9), 8933–8941 (2015). https://doi.org/10.1021/acsnano. 5b02781

- 285. M. Qin, Y. Xu, R. Cao, W. Feng, L. Chen, Efficiently controlling the 3D thermal conductivity of a polymer nanocomposite via a hyperelastic double-continuous network of graphene and sponge. Adv. Funct. Mater. **28**(45), 1805053 (2018). https://doi.org/10.1002/adfm.201805053
- 286. F. Zhang, Y. Feng, M. Qin, L. Gao, Z. Li et al., Stress controllability in thermal and electrical conductivity of 3D elastic graphene-crosslinked carbon nanotube sponge/polyimide nanocomposite. Adv. Funct. Mater. **29**(25), 1901383 (2019). https://doi.org/10.1002/adfm.201901383
- 287. C. Yu, Y.S. Song, Analysis of thermoelectric energy harvesting with graphene aerogel-supported form-stable phase change materials. Nanomaterials 11(9), 2192 (2021). https://doi.org/10.3390/nano11092192
- M. Su, G. Han, J. Gao, Y. Feng, C. He et al., Carbon welding on graphene skeleton for phase change composites with high thermal conductivity for solar-to-heat conversion. Chem. Eng. J. 427, 131665 (2022). https://doi.org/10.1016/j.cej. 2021.131665
- 289. G. Cheng, X. Wang, Y. He, 3D graphene paraffin composites based on sponge skeleton for photo thermal conversion and energy storage. Appl. Therm. Eng. **178**, 115560 (2020). https://doi.org/10.1016/j.applthermaleng.2020.115560